

Solenoid Valves

 Manual Valves Manifolds

Filters

Excess Flow Valves

T: +44 (0)1202 896322 F: +44 (0)1202 896718 **E**: salesadmin@bisvalves.co.uk **W**: www.bisvalves.co.uk

Units 17-23, Kingfisher Park, Three Cross Road, West Moors, Wimborne, Dorset, BH21 6US United Kingdom



COMPANY PROFILE

- Established for over 30 years situated on the south coast of England in the United Kingdom.
- Suppliers of "Pressure Control Equipment" for liquids and gases.
- Full design and manufacturing facilities using modern CAD and CNC equipment.
- Qualification Testing to meet customer requirements.
- Full "prototype / design" support service available to meet specific customer requirements.
- Oversea's agency representation in many countries worldwide.
- Approved to the ISO9001:2000 Quality Management System.
- Approved to the European ATEX Directive 94/9/EC.
- Approved to the European Pressure Equipment Directive (PED) 97/23/EC.

PRODUCT INFORMATION

- Manufacturer's and suppliers of a wide range of standard and non-standard equipment, including Directional Control Valves, Safety & Relief Valves, Check Valves, Filters
- All equipment available with either NPT or BSP connections / porting.
 High Pressure Thread & Cone (Autoclave/Butech type) porting available on request.
- Certificate(s) of Conformity & Test Certificate(s) supplied as standard.
- Special 'O' ring seal compounds available by request.
- Special Products available by request.

CUSTOMER SUPPORT / SERVICES

- Suppliers to the Oil and Gas Industry, Chemical & Process Industry & Commercial Industry.
- Extensive customer client base.
- Full "after-sales" technical support service.
- Reliable "spare parts service" and "in-house" repair facility.

Issue: 10 (10/14)



CATALOGUE INTRODUCTION

This catalogue represents the full standard range of BiS Valves products. Each page illustrates the equipment complete with full technical specification. Certain types of valves have the option of being fitted with more than one type of actuator. In these instances the valve body is specified on one page and the actuator illustrated separately in **SECTION 12 ACTUATORS**. Illustrations with both valve body and actuator assembled are available upon request.

Should any of our standard products not match your specific requirements, BiS Valves is able to offer its full "Custom-Build" service incorporating both design and development. Please contact our Technical Department with your details.

BiS Valves reserves the right to modify any part of the design of its products without prior notice. Dimensions shown on drawings in this catalogue are given as guidance only. For assembly / installation details of any piece of equipment where dimensions are considered critical it is recommended to contact our Technical Department for the latest details.

ORDERING PROCEDURE

BiS Valves manufactures the majority of its products in AISI 316 / 1.4404 Stainless Steel. The standard product material can be found under the general heading at the top of each page complete with options available.

WHEN ORDERING A CODE IS NOT REQUIRED FOR STANDARD MATERIAL.

Non-Standard materials are treated as an option with its own Ordering Code.

Ordering information required for **ALL** standard equipment throughout the catalogue is shown in the typical example below:-

	TECHNICAL SPECIFICATION						
Material O	ption (non-std)	A = Alum. Body (HE30) C = En1 A/220M07 Mild Steel (E.N.P.)					
Valve Type	9:	3B25					
Porting / C	Porting / Connection Options: P = BSP (Parallel) N = NPT (Taper) M = Manifold						
	Low Press. Pilot:	Types: H3 (44 to 300 psi)					
Actuator Options	High Press. Pilot:	Types: H0 (400 to 3,500 psi), H1 (1,400 to 10,000 psi)	Н3				
	Mechanical:	Types: C0, C1, L, DL					
Max.Working Press: Liquid/Gas		10,000 psi	10K				

Select the relevant ordering codes shown in "bold" type from within the table to suit your own Technical Specification. This is illustrated in the column marked "Ordering Example".

Example: Valve MODEL NUMBER selected is a 3B25 N H3 ** 10K

- Directional Control Valve (AISI 316) Type "3B25" (1/4" ports)
 NPT Ports
 Piston Hydraulic Actuator Type "H3"
- Ordering Code for "non-standard" options entered here. (consult factory for relevant information if required)
- Maximum Working Pressure of 10,000psi

For Spares Kits add "RK" (Repair Kit) or "SK" (Seal Kit) after the Valve Model Number.

Additional technical information relevant to the equipment but not covered by ordering options is tabulated below the **"bold"** outlined area on each catalogue page.

Issue: 10 (10/14) Page: 1

Valves Ltd

TECHNICAL DATA

- Dimensions on drawings/diagrams are stated in INCHES
- Pressures are stated in *psi.* (pounds/sq.in)
- Weights are stated in kg. (kilogrammes)
- All equipment is manufactured externally in AISI 316 / 1.4404 Stainless Steel unless otherwise stated.
- All seals used are *Fluorocarbon (Viton*) unless otherwise stated. (other materials available upon request).
- All equipment is supplied with either BSP (Parallel) or NPT (Taper) threads.
- Proof Testing is carried out at 1.5 times above the MAXIMUM WORKING PRESSURE.
- Working Temperature Ranges are stated assuming optimum fluid compatibility to the elastomer and seal back up materials. Working temperature ranges should be confirmed for individual applications.

TECHNICAL FORMULA

- POUNDS/SQ.IN (psi) to BAR divide by......14.5
- US galls/min to IMPERIAL galls/min multiply by...... 0.83
- SCFH (Standard Cubic Ft/Hr) to Nm³/Hr (Normal Cubic Metres/Hour) multiply by 0.028 Coefficent of Flow (CV) see below for details

FLOW FORMULA

For LIQUID:

Flow, U.S. gal/min
$$V = C_V \frac{\sqrt{P_1 - P_2}}{\sqrt{S_{GF}}}$$

For GAS:

Q = 42.2 C_V
$$\frac{\sqrt{(P_1 - P_2)\chi(P_1 + P_2)}}{\sqrt{S_G}}$$

$$Q = 42.2 \text{ C}_{V} \frac{0.87 \times P_{1}}{\sqrt{S_{G}}}$$

 P_2 = Outlet Pressure, psia (14.7 + psig)

Specific Gravity (S $_{\mbox{\scriptsize GF}}$) Typical Liquids @ 68 $^{\circ}\mbox{\scriptsize F}$ referred to water.

Hydraulic Oil...... 0.875 HW540 *..... 1.055 Water 1.000

* Water Glycol

Specific Gravity (S_G) Typical Gases @ 68°F referred to air.

Acetylene...... 0.897 Methane..... 0.553 Oxygen..... 1.103

FORMULA NOMENCLATURE

= Flow, U.S. gallons per minute (GPM) = Flow, standard cu.ft. per hr. (SCFH) P_1 = Inlet Pressure, psia (14.7 + psig)

SGF = Liquid Specific Gravity (water = 1.0) **S_G** = Gas Specific Gravity (air = 1.0) **C_V** = Valve Coefficient of Flow, full open.

Gas Flow Calculation: This method is only approximate and should only be used for rough calculations, the error increases the lower P2 is relative to P1. If accurate pressure drop figures are required consult factory.

Issue: 10 (10/14) Page: 2



PRODUCT INDEX

SECTION 1: SOLENOID VALVES

SECTION 2: STOP & METERING VALVES

SECTION 3: 3 PORT DIRECTIONAL CONTROL VALVES

SECTION 4: 4 PORT DIRECTIONAL CONTROL VALVES

SECTION 5: CHECK & SHUTTLE VALVES

BIS Valves offer an extensive range of check and shuttle valves. To obtain data sheets for the full range of check and shuttle valves,

download the check and shuttle valve catalogue from www.bisvalves.co.uk.

SECTION 6: PILOT OPERATED CHECK VALVES

SECTION 7: RELIEF VALVES

SECTION 8: EXCESS FLOW VALVES

SECTION 9: FILTERS

SECTION 10: PRESSURE SENSING VALVES

SECTION 11: PUMPS

SECTION 12: ACTUATOR & SOLENOID THRUSTERS

Issue: 10 (10/14) Page: 3



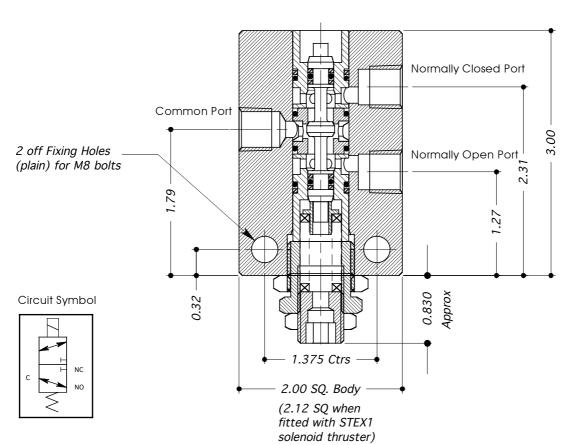
SECTION 1: SOLENOID VALVES

INDIRECT S	SOLENO	ID VALVE	Type: 2 P	osn/3 Porte	ed or 2 P	osn/4 Porte	ed .		 Consult Factory	,
1/8" 316 St	.St. 2/3,	MWP: 10,	,000 psi Liq	uid, hard s	seated, si	ub-sea use	ype Type	: C\$20	 1:4	
1/4" 316 St	.St. 2/3,	MWP: 10,	,000 psi Liq	uid, hard s	seated T	ype: 2/3DS	320/25		 1:3	
3/8" 316 St	.St. 2/3,	MWP: 6,0	100 psi Liqu	id / 3,500 p	psi Gas, s	soft seated	Type:	2/3DS37	 1:2	
1/4" 316 St	.St. 2/3,	MWP: 6,0	100 psi Liqu	id / 3,500 p	psi Gas, s	soft seated	l Type:	2/3DS25	 1:1	

DIRECT SOLENOID VALVE TYPE: 2/3DS25



- 2 POSN / 3 PORTED STAINLESS STEEL (316 / 1.4404) VALVE WITH SOLENOID OPTIONS.
- SUITABLE FOR LIQUID OR GAS USE.
- FITTED WITH "SOFT" SEATS.
- SOLENOID ACTUATION TYPE SEE SECTION 12 FOR DETAILS.
- ALL DIMENSIONS IN INCHES.

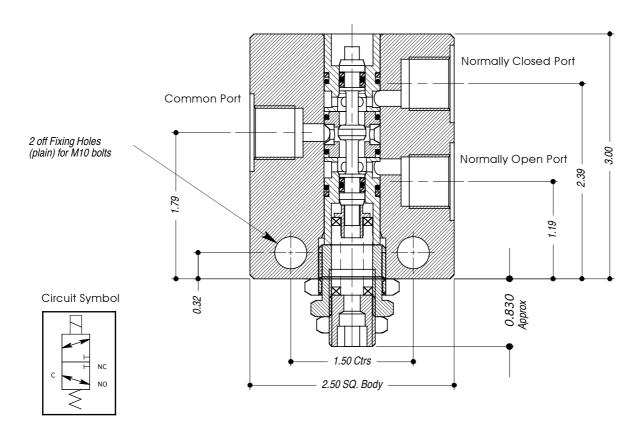


TECHNICAL SPECIFICATION						
Valve Type:		2/3D\$25	2/3DS25			
Porting / Conn	ection Options:	P = BSP (Parallel) N = NPT (Taper) M = Manifold	N			
Soft Seated Vo	alve:	G	G			
Solenoid Thrust	ter Options:	HC= (DIN connector) KC= (Kopex fitting) \$TEX1= (EExd)	КС			
Max.Working F	ress: Liquid/Gas	6K psi / 3,5K psi	6K			
Voltage Ratinç	j :	Check Voltage Rating availability in Section 12 (example given *)	24V D.C. *			
Port Size:		1/4"				
Valve Seat Mo	ıt'l: Liquid/Gas	Peek				
Seal Material:		Viton (other materials available by request)				
CV Value:		0.26				
Dry Weight: (kg)		1.75				
Working	fitted with HC, KC	-10°C to +80°C				
Temp Range:	fitted with STEX1	T5 = -10°C to +40°C				

DIRECT SOLENOID VALVE TYPE: 2/3DS37



- 2 POSN / 3 PORTED STAINLESS STEEL (316 / 1.4404) VALVE WITH SOLENOID OPTIONS.
- SUITABLE FOR LIQUID OR GAS USE.
- FITTED WITH "SOFT" SEATS.
- SOLENOID ACTUATION TYPE SEE SECTION 12 FOR DETAILS.
- ALL DIMENSIONS IN INCHES.

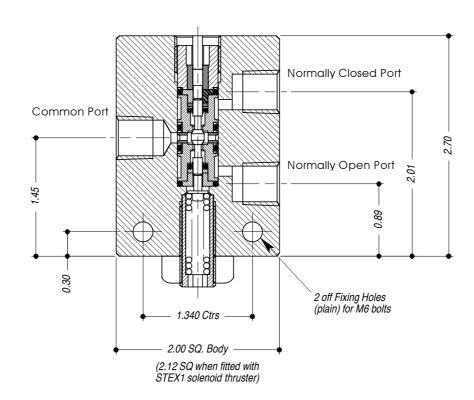


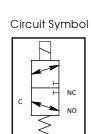
TECHNICAL SPECIFICATION						
Valve Type:		2/3D\$37	2/3D\$37			
Porting / Conn	ection Options:	P = BSP (Parallel) N = NPT (Taper)	P			
Soft Seated Vo	alve:	G	G			
Solenoid Thrus	er Options:	HC= (DIN connector) KC= (Kopex fitting) STEX1= (EExd)	КС			
Max.Working Press: Liquid/Gas		6K psi / 3,5K psi	6K			
Voltage Ratinç	g:	Check Voltage Rating availability in Section 12 (example given *)	24V D.C. *			
Port Size:		3/8"				
Valve Seat Mo	ıt'l: Liquid/Gas	Peek				
Seal Material:		Viton (other materials available by request)				
CV Value:		0.26				
Dry Weight: (kg)		2.00				
Working	fitted with HC, KC	-10°C to +80°C				
Temp Range:	fitted with STEX1	T5 = -10°C to +40°C				

DIRECT SOLENOID VALVE TYPE: 2/3DS20/25



- 2 POSN / 3 PORTED STAINLESS STEEL (316 / 1.4404) VALVE WITH SOLENOID OPTIONS.
- SUITABLE FOR LIQUID USE.
- FITTED WITH "HARD" SEATS.
- SOLENOID ACTUATION TYPE SEE SECTION 12 FOR DETAILS.
- ALL DIMENSIONS IN INCHES.



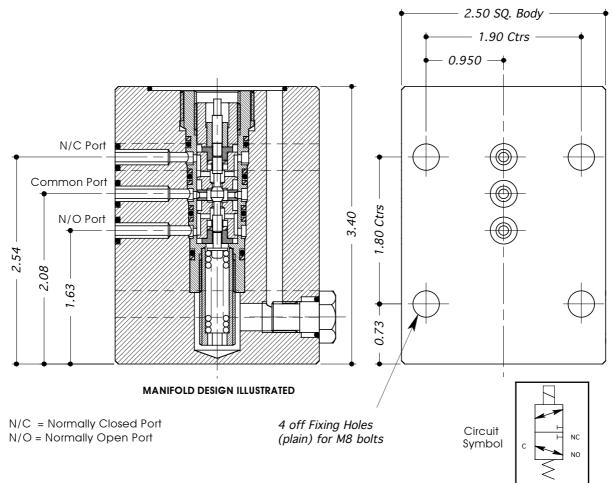


TECHNICAL SPECIFICATION							
Valve Type:		2/3DS20/25	2/3DS20/25				
Porting / Conn	ection Options:	\mathbf{P} = BSP (Parallel) \mathbf{N} = NPT (Taper) \mathbf{M} = Manifold	N				
Solenoid Thrust	er Options:	HC= (DIN connector) KC= (Kopex fitting) STEX1= (EExd)	КС				
Max.Working P	ress: Liquid	10,000 psi	10K				
Voltage Rating	j :	Check Voltage Rating availability in Section 12 (example given *)	24V D.C. *				
Port Size:		1/4"					
Valve Seat Ma	t'I: Liquid	Stainless Steel - 431/1.4057					
Seal Material:		Viton (other materials available by request)					
CV Value:		0.1					
Dry Weight: (kg)		1.75					
Working	fitted with HC, KC	-10°C to +80°C					
Temp Range:	fitted with STEX1	$T5 = -10^{\circ}\text{C to } +40^{\circ}\text{C}$ $T4 = -10^{\circ}\text{C to } +60^{\circ}\text{C}$					

CARTRIDGE SOLENOID VALVE TYPE: CS20



- 2 POSN / 3 PORTED STAINLESS STEEL (316 / 1.4404) VALVE FOR SUB-SEA APPLICATION.
- SUITABLE FOR LIQUID USE.
- FITTED WITH "HARD" SEATS.
- SOLENOID ACTUATION TYPE SEE SECTION 12 FOR DETAILS.
- ALL DIMENSIONS IN INCHES.



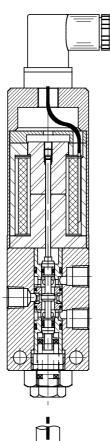
This Model can be supplied as a "non-standard" fitted with either 1/4" or 3/8" (BSP or NPT threaded ports). Ask for ordering details.

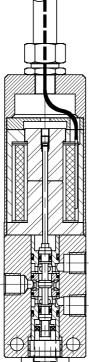
TECHNICAL SPECIFICATION					
Valve Type:	C\$20	C\$20			
Porting / Connection Options:	M = Manifold	М			
Solenoid Thruster Options:	SW = Sub-Sea	sw			
Max.Working Press: Liquid	10,000 psi	10K			
Valve Seat Mat'l: Liquid	Stainless Steel - 431/1.4057				
Seal Material:	Viton (other materials available by request)				
CV Value:	0.1				
Dry Weight: (kg)	2.0				
Working Temperature Range:	-10°C to +70°C				

EXAMPLES OF SOLENOID ASSEMBLIES FITTED WITH SOLENOID THRUSTERS

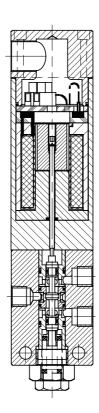


Model Type: 2/3D\$25-HC (3.5K)





Model Type: 2/3DS25-STEX1A (6K)



Model Type: 2/3D\$25-KC (3.5K)



SECTION 2: STOP & METERING VALVES

BiS Valves offer an extensive range of flow control valves. To obtain data sheets for the full range of flow control valves, download the flow control valve catalogue from **www.bisvalves.co.uk**.

Selection guide for stop valves

	Page	Suitable for liquids	Suitable for gases	1/4" – 3/8" BSP / NPT ports	1/2" – 1" BSP/NPT ports	Medium pressure ports	Cartridge installation	Manifold mount installation	T-bar handle
BNV10FC	5	✓					✓		✓
BNV25	6 - 7	✓		✓			✓	✓	
BNV25-G	8 - 9	✓	✓	✓			✓	✓	
BNV25-TB	10 - 11	✓		✓			✓	✓	✓
BNV50	12	✓			✓				
BNV50-G	13	✓	✓		✓				
BNV44AE	14 - 15	✓				1			1
BNV56AE	16 - 17	✓				1			1
BNV81AE	18 - 19	1				✓			1

Important – This is a guide to selecting products that may be suitable. The valve data sheet and application notes must be thoroughly reviewed prior to final selection. Please contact us if the options you require are not shown

Selection guide for metering valves

	Page	Suitable for liquids	Suitable for gases	1/4" – 3/8" BSP / NPT ports	1/2" – 1" BSP/NPT ports	Cartridge installation	Manifold mount installation	Integral check valve	Pressure Compensated
MF25	20 - 21	✓	1	✓		1	1		
FMF25	22	✓	1	✓					
VFMF25	23	✓	✓	✓					
MF37	24	✓	1	1					
MF50	25	✓	✓		✓				
MF75	26	✓	✓		1				
MF100	27	√	✓		1				
CMF25	28	✓	1	1				✓	
CMF37	29	✓	✓	✓				✓	
CMF50	30	✓	✓		1			✓	
CMF75	31	✓	✓		1			✓	
CMF100	32	✓	✓		1			✓	
IMC25	33	✓		1				✓	
IMC37	34	✓		✓				✓	
IMC50	35	✓			✓			✓	
PCFR50	36	✓			1	✓			✓

Important – This is a guide to selecting products that may be suitable. The valve data sheet and application notes must be thoroughly reviewed prior to final selection. Please contact us if the options you require are not shown



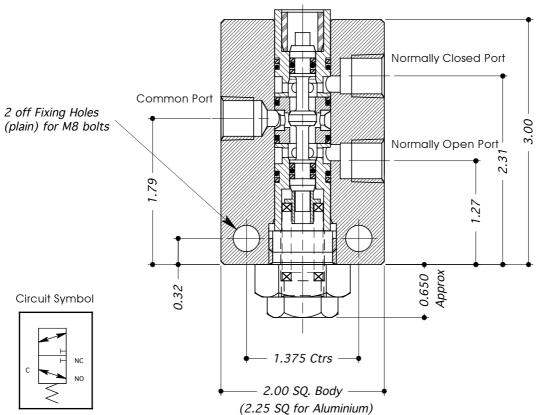
SECTION 3: 3 PORTED DIRECTIONAL CONTROL VALVES

3:1	1/4" 316 St.St. 2/3, MWP:10,000 psi Liquid, hard seated, spring return Type: 3B25
3:2	1/4" 316 St.St. 2/3, MWP: 6,000 psi Liquid / 3,500 psi Gas, soft seated, spring return Type: 3B25-G
3:3	3/8" Mild or St.St. 2/3, MWP:10,000 psi Liquid, hard seated, spring return Type: 3B37
3:4	3/8" Mild or St.St. 2/3, MWP: 6,000 psi Liquid / 3,500 psi Gas, soft seated, spring return. Type: 3B37-G
3:5	1/2" 316 St.St. 2/3, MWP: 10,000 psi Liquid, hard seated, spring return Type: 3B50
3:6	1/2" 316 St.St. 2/3, MWP: 6,000 psi Liquid / 3,500 psi Gas, soft seated, spring return Type: 3B50-G
3:7	1" 316 St.St. 2/3, MWP: 3,500 psi Liquid/Gas Type: 3BHF100
Consult Factory	1" 316 St.St. 2/3, MWP: 10,000 psi Liquid Type: 3BLF100

DIRECTIONAL CONTROL VALVE TYPE: 3B25



- 2 POSN / 3 PORTED STAINLESS STEEL (316 / 1.4404) VALVE WITH ACTUATOR OPTIONS.
- BODY MATERIAL OPTIONS: MILD STEEL ENP (EN1A / 220M07), ALUM. ALLOY (HE30)
- SUITABLE FOR LIQUID USE.
- FITTED WITH "HARD" SEATS.
- ACTUATION TYPE SEE SECTION 12 FOR DETAILS.
- ALL DIMENSIONS IN INCHES.

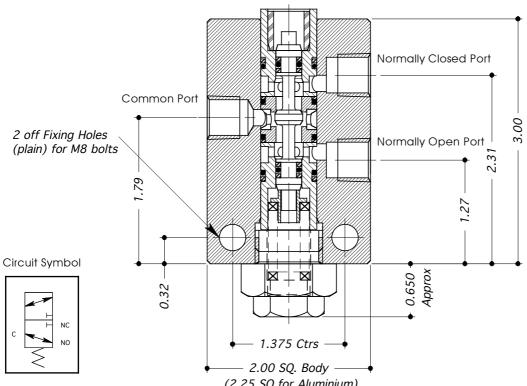


		TECHNICAL SPECIFICATION	ORDERING Example			
Material C)ption (non-std)	\mathbf{A} = Alum. Body (HE30) \mathbf{C} = En1A/220M07 Mild Steel (E.N.P.)				
Valve Type	e:	3B25	3B25			
Porting / C	Connection Options:	P = BSP (Parallel) N = NPT (Taper) M = Manifold	N			
	Low Press. Pilot:	Types: H3 (44 to 300 psi)				
Actuator Options	High Press. Pilot:	Types: H0 (400 to 3,500 psi), H1 (1,400 to 10,000 psi)	Н3			
	Mechanical:	Types: C0, C1, L, DL				
Max.Working Press: Liquid		10,000 psi				
Port Size:		1/4"				
Valve Sea	t Mat'l: Liquid	Stainless Steel - 431/1.4057				
Seal Mate	rial:	Viton (other materials available by request)				
CV Value:		0.44				
Dry Weight: (kg)		1.75				
Working Te	emperature Range:	-10°C to +120°C	1			
		1	_			

DIRECTIONAL CONTROL VALVE TYPE: 3B25-G



- 2 POSN / 3 PORTED STAINLESS STEEL (316 / 1.4404) VALVE WITH ACTUATOR OPTIONS.
- BODY MATERIAL OPTIONS: MILD STEEL ENP (EN1A / 220M07), ALUM. ALLOY (HE30)
- SUITABLE FOR LIQUID OR GAS USE.
- FITTED WITH "SOFT" SEATS.
- ACTUATION TYPE SEE SECTION 12 FOR DETAILS.
- ALL DIMENSIONS IN INCHES.

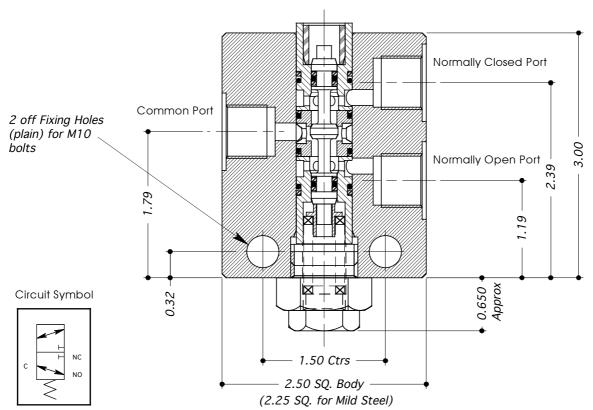


		(2.25 SQ for Aluminium)			
		TECHNICAL SPECIFICATION	ORDERIN(EXAMPLE		
Material O	ption (non-std)	$\mathbf{A} = \text{Alum .Body (HE30)}$ $\mathbf{C} = \text{En1A/220M07 Mild Steel (E.N.P.)}$			
Valve Type	9:	3B25	3B25		
Porting / C	Connection Options:	P = BSP (Parallel) N = NPT (Taper) M = Manifold	N		
	Low Press. Pilot:	Types: H3 (44 to 115 psi)			
Actuator Options	High Press. Pilot:	Types: H0 (400 to 1,200 psi), H1 (1,400 to 4,000 psi)	Н3		
Орноно	Mechanical:	Types: C0, C1, L, DL			
Soft Seated Valve:		G			
Max.Worki	ing Press: Liquid/Gas	6,000 psi / 3,500 psi			
Port Size:		1/4"			
Valve Sea	t Mat'l: Liquid/Gas	Torlon	1		
Seal Mate	rial:	Viton (other materials available by request)	1		
CV Value:		0.44			
Dry Weigh	t: (kg)	1.75			
Working Te	emperature Range:	-10°C to +80°C			

DIRECTIONAL CONTROL VALVE TYPE: 3B37



- 2 POSN / 3 PORTED MILD STEEL ENP (EN1A / 220M07) VALVE WITH ACTUATOR OPTIONS.
- BODY MATERIAL OPTIONS: STAINLESS STEEL (316 / 1.4404), ALUM. ALLOY (HE30)
- SUITABLE FOR LIQUID USE.
- FITTED WITH "HARD" SEATS.
- ACTUATION TYPE SEE SECTION 12 FOR DETAILS.
- ALL DIMENSIONS IN INCHES.

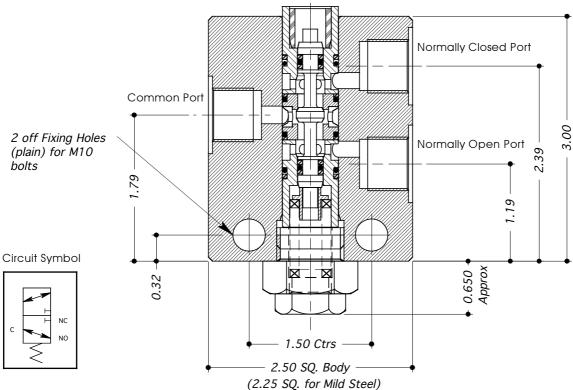


TECHNICAL SPECIFICATION						
Material O	ption (non-std)	A = Alum. Body (HE30) S = Stainless Steel (316/1.4404)				
Valve Type	э:	3B37	3B37			
Porting / Connection Options:		P = BSP (Parallel) N = NPT (Taper)				
	Low Press. Pilot:	Types: H3 (44 to 300 psi)				
Actuator Options	High Press. Pilot:	Types: H0 (400 to 3,500 psi), H1 (1,400 to 10,000 psi)	Н3			
Орноно	Mechanical:	Types: C0, C1, L, DL				
Max.Working Press: Liquid		10,000 psi				
Port Size:		3/8"				
Valve Sea	t Mat'l: Liquid	Stainless Steel - 431/1.4057				
Seal Mate	rial:	Viton (other materials available by request)				
CV Value:		0.44				
Dry Weigh	t: (kg)	2.0				
Working Te	emperature Range:	-10°C to +120°C				

DIRECTIONAL CONTROL VALVE TYPE: 3B37-G



- 2 POSN / 3 PORTED MILD STEEL ENP (EN1A / 220M07) VALVE WITH ACTUATOR OPTIONS.
- BODY MATERIAL OPTIONS: STAINLESS STEEL (316 / 1.4404), ALUM. ALLOY (HE30)
- SUITABLE FOR LIQUID OR GAS USE.
- FITTED WITH "SOFT" SEATS.
- ACTUATION TYPE SEE SECTION 12 FOR DETAILS.
- ALL DIMENSIONS IN INCHES.

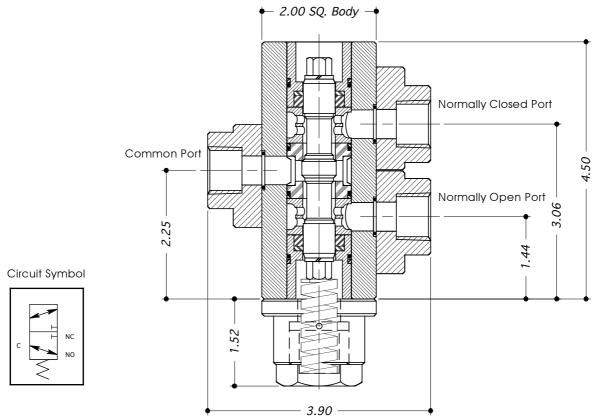


	(2.25 SQ. for Mild Steel)	
	TECHNICAL SPECIFICATION	ORDERING Example
ption (non-std)	A = Alum .Body (HE30) S = Stainless Steel (316/1.4404)	_
э:	3B37	3B37
Connection Options:	P = BSP (Parallel) N = NPT (Taper	Р
Low Press. Pilot:	Types: H3 (44 to 115 psi)	
High Press. Pilot:	Types: H0 (400 to 1,200 psi), H1 (1,400 to 4,000 psi)	Н3
Mechanical:	Types: C0, C1, L, DL	
d Valve:	G	G
ng Press: Liquid/Gas	6,000 psi / 3,500 psi	6K
	3/8"	
t Mat'l: Liquid/Gas	Torlon	
rial:	Viton (other materials available by request)	
	0.44	
t: (kg)	2.0	7
emperature Range:	-10°C to +80°C	7
	connection Options: Low Press. Pilot: High Press. Pilot: Mechanical: d Valve: ng Press: Liquid/Gas t Mat'l: Liquid/Gas rial:	TECHNICAL SPECIFICATION A = Alum .Body (HE30) S = Stainless Steel (316/1.4404) Bettion (non-std) A = Alum .Body (HE30) S = Stainless Steel (316/1.4404) Bettion (non-std) B = Alum .Body (HE30) S = Stainless Steel (316/1.4404) Bettion (non-std) B = Alum .Body (HE30) S = Stainless Steel (316/1.4404) Bettion (non-std) B = Alum .Body (HE30) S = Stainless Steel (316/1.4404) Bettion (non-std) B = Stainless Steel (316/1.4404) B = Alum .Body (HE30) S = Stainless Steel (316/1.

DIRECTIONAL CONTROL VALVE TYPE: 3B50



- 2 POSN / 3 PORTED STAINLESS STEEL (316 / 1.4404) VALVE WITH ACTUATOR OPTIONS.
- BODY MATERIAL OPTIONS: MILD STEEL ENP (EN1A / 220M07), ALUM. ALLOY (HE30)
- SUITABLE FOR LIQUID USE.
- FITTED WITH "HARD" SEATS.
- ACTUATION TYPE SEE SECTION 12 FOR DETAILS.
- ALL DIMENSIONS IN INCHES.



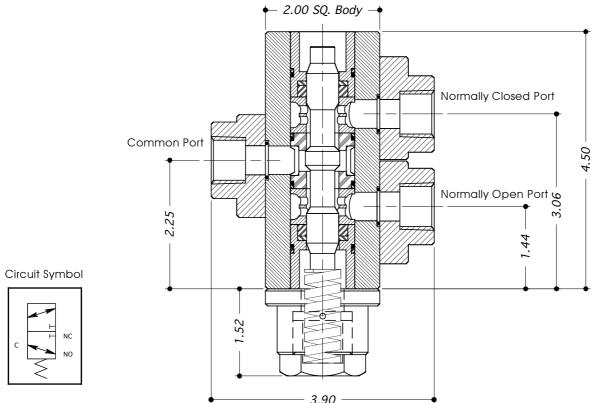
		TECHNICAL CRECITION	ORDERING
		TECHNICAL SPECIFICATION	EXAMPLE
Material C	ption (non-std)	\mathbf{A} = Alum. Body (HE30) \mathbf{C} = En1A/220M07 Mild Steel (E.N.P.)	
Valve Type	ə:	3B50	3B50
Porting / C	Connection Options:	P = BSP (Parallel) N = NPT (Taper) M = Manifold	N
	Low Press. Pilot:	Types: A2 (60 to 125 psi), H3 (85 to 300 psi)	
Actuator Options	High Press. Pilot:	Types: H0 (1,000 to 3,500 psi), H1 (3,000 to 10,000 psi)	A2
-	Mechanical:	Types: C0, C1, L, DL	
Max.Work	ing Press: Liquid	10,000 psi	10К
Port Size:		1/2"	
Valve Sea	t Mat'l: Liquid	Stainless Steel - 316/1.4404	
Seal Mate	rial:	Viton (other materials available by request)	
CV Value:		1.59	1
Dry Weigh	t: (kg)	4.5	1
Working Te	emperature Range:	-10°C to +120°C	1

NOTE:- The 3B50 valve is also available with 3/4" ports (NPT & BSP) Ordering Example: 3B50/75.

DIRECTIONAL CONTROL VALVE TYPE: 3B50-G



- 2 POSN / 3 PORTED STAINLESS STEEL (316 / 1.4404) VALVE WITH ACTUATOR OPTIONS.
- BODY MATERIAL OPTIONS: MILD STEEL ENP (EN1A / 220M07), ALUM. ALLOY (HE30)
- SUITABLE FOR LIQUID OR GAS USE.
- FITTED WITH "SOFT" SEATS.
- ACTUATION TYPE SEE SECTION 12 FOR DETAILS.
- ALL DIMENSIONS IN INCHES.



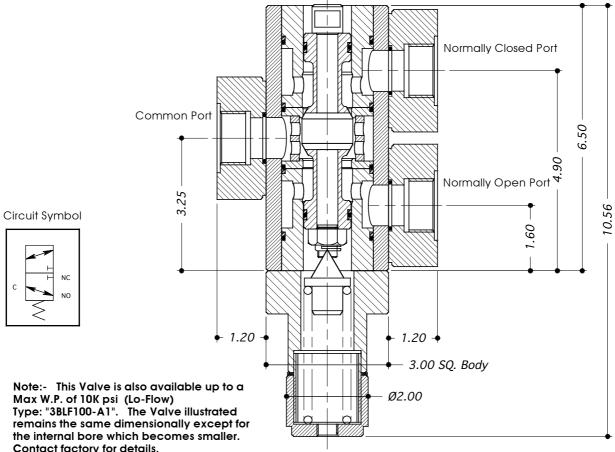
		TECHNICAL SPECIFICATION	ORDERING Example
Material O	ption (non-std)	\mathbf{A} = Alum .Body (HE30) \mathbf{C} = En1A/220M07 Mild Steel (E.N.P.)	
Valve Type	e:	3B50	3B50
Porting / C	Connection Options:	P = BSP (Parallel) N = NPT (Taper) M = Manifold	N
	Low Press. Pilot:	Types: A2 (50 to 116 psi), H3 (60 to 210 psi)	
Actuator Options	High Press. Pilot:	Types: H0 (1,000 to 3,500 psi), H1 (3,000 to 7,500 psi)	Н3
σ μσισ	Mechanical:	Types: C0, C1, L, DL	
Soft Seate	d Valve:	G	G
Max.Worki	ng Press: Liquid/Gas	6,000 psi / 3,500 psi	6K
Port Size:		1/2"	
Valve Sea	t Mat'l: Liquid/Gas	Torlon	
Seal Mate	rial:	Viton (other materials available by request)	
CV Value:		1.75	
Dry Weigh	t: (kg)	4.5	
Working Te	emperature Range:	-10°C to +80°C	

DIRECTIONAL CONTROL VALVE TYPE: 3BHF100 (HI-FLOW)



Valves Ltd

- 2 POSN / 3 PORTED STAINLESS STEEL (316 / 1.4404) VALVE WITH ACTUATOR OPTIONS.
- BODY MATERIAL OPTION: MILD STEEL ENP (EN1A / 220M07)
- SUITABLE FOR LIQUID OR GAS USE.
- FITTED WITH "SOFT" SEATS.
- ACTUATION TYPE SEE SECTION 12.
- ALL DIMENSIONS IN INCHES.



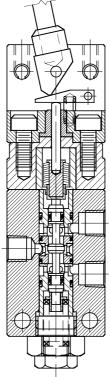
Conidci ic	actory for details.	•	
		TECHNICAL SPECIFICATION	ORDERING Example
Material C	ption (non-std)	C = En1A/220M07 Mild Steel (E.N.P.)	
Valve Type	e:	3BHF100	3BHF100
Porting / C	Connection Options:	P = BSP (Parallel) N = NPT (Taper)	Р
	Low Press. Pilot:	Types: A2 (80 to 150 psi)	
Actuator Options	High Press. Pilot:	Types: H0 (800 to 1,600 psi) H1 (1,700 to 3,000 psi)	A2
o pilono	Mechanical:	Types: L, DL	
Max.Work	ing Press: Liquid/Gas	3,500 psi	3.5K
Port Size:		1.0"	
Valve Sea	t Mat'l: Liquid/Gas	Delrin	
Seal Mate	rial:	Viton (other materials available by request)	
CV Value:		10	
Dry Weigh	t: (kg)	11.0	
Working Te	emperature Range:	-10°C to +80°C	

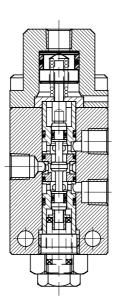
Typical examples of 3 Ported Directional Control Valves fitted with Actuators.

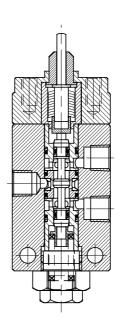




Model Type: 3B25-L (10K)







Model Type: 3B25-C1 (10K)

Model Type: 3B25-HO (10K)



SECTION 4: 4 PORTED CONTROL VALVES

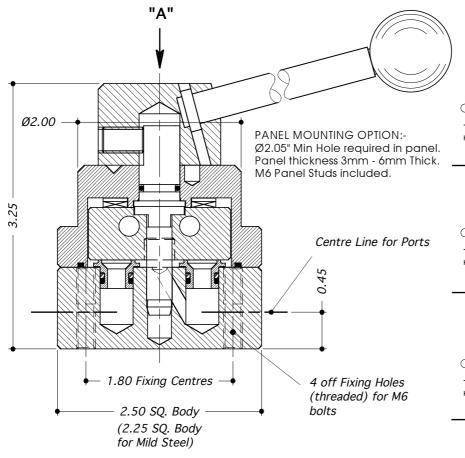
1/4" 316 St.St. 3/4 Rotary Control Valve, Lever Operated, MWP: 10,000 psi Liquid Type: 4R25	. 4:
3/8" 316 St.St. 3/4 Rotary Control Valve, Lever Operated, MWP: 6,000 psi Liquid Type: 4R37	. 4:
3/8" 316 St.St. 2/4 Directional Control Valve, Air Operated, MWP: 10,000 psi Liquid Type: 6B37-A3	4:
3/8" 316 St.St. 2/4 Directional Control Valve, Air Operated, MWP: 6,000 psi Liquid / 3,500 psi Gas Type: 6B37-A3-G	. 4:
3/8" 316 St.St. 2/4 Directional Control Valve, Hydraulically Operated, MWP: 10,000 psi Liquid Type: 6B37-H	. 4:
3/8" 316 St St. 2/4 Directional Control Valvo, Hydraulically Operated, MWP: 6,000 psi Liquid / 3,500 psi Gas, Type: 6R37 H.C.	4.

ROTARY CONTROL VALVE TYPE: 4R25



- 4 PORTED LEVER OPERATED STAINLESS STEEL (316 / 1.4404) VALVE. (SOME CARBON STEEL INTERNAL PARTS)
- BODY MATERIAL OPTION: MILD STEEL ENP (EN1A / 220M07)
- SUITABLE FOR LIQUID USE.
- SPECIFY "FLOW PATTERN TYPE" WHEN ORDERING.
- ALL "FLOW DIAGRAMS" ARE VIEWED ON ARROW "A".
- ALL DIMENSIONS IN INCHES.

Handle Length 5.0" Approx. Handle Travel:- 90°



TECHNICA	TECHNICAL SPECIFICATION	
Material Option (non-std)	C = Mild Steel (Electro-Nickel Plated)	_
Valve Type:	4R25	4R25
Porting / Connection Options:	P = BSP (Parallel) N = NPT (Taper) M = Manifold *	N
Flow Pattern:	A, B, C, D, E (see flow diagrams)	Α
Valve Options:	PM = Panel Mounted	
Max.Working Pressure: Liquid	10,000 psi (1,450 psi MAX on Tank Port)	10K
Port Size:	1/4"	
Seal Material:	Viton (other materials available by request)	
CV Value:	0.67	
Dry Weight: (kg)	1.75	
Working Temperature Range:	-10°C to +100°C	

Cyl.2

Sept.

Cyl.2

Sept.

Cyl.2

Sept.

Cyl.2

Type "D"

1 2

Cyl.2

Type "E"

Type "C"

Type "A

The "Flow Pattern" diagrams are viewed on arrow "A"

Technical Specification Notes:

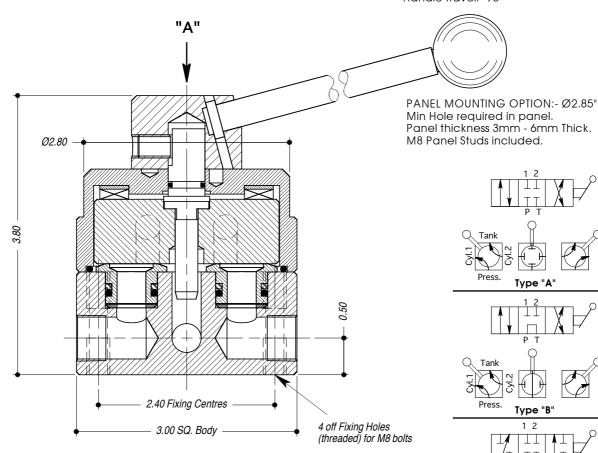
* For the "MANIFOLD" version, "Flow Pattern" diagrams for the 4R37 valve model apply. See Page 4:2 for details.

ROTARY CONTROL VALVE TYPE: 4R37



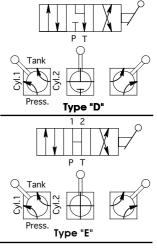
- 4 PORTED LEVER OPERATED STAINLESS STEEL (316 / 1.4404) VALVE. (SOME CARBON STEEL INTERNAL PARTS)
- SUITABLE FOR LIQUID USE.
- SPECIFY "FLOW PATTERN TYPE" WHEN ORDERING.
- ALL "FLOW DIAGRAMS" ARE VIEWED ON ARROW "A".
- ALL DIMENSIONS IN INCHES.

Handle Length 5.0" Approx. Handle travel:- 90°



Tank Press. Type "A"
1 2 P T
Tank Press. Type "B"
1 2

TECHNIC	TECHNICAL SPECIFICATION	
Valve Type:	4R37	4R37
Porting / Connection Options:	P = BSP (Parallel) N = NPT (Taper)M = Manifold	N
Flow Pattern:	A, B, C, D, E (see flow diagrams)	Α
Valve Options:	PM = Panel Mounted	
Max.Working Pressure: Liquid	6,000 psi (1,450 psi MAX on Tank Port)	6K
Port Size:	3/8"	
Seal Material:	Viton (other materials available by request)	
CV Value:	1.37	
Dry Weight: (kg)	2.0	
Working Temperature Range:	-10°C to +100°C	



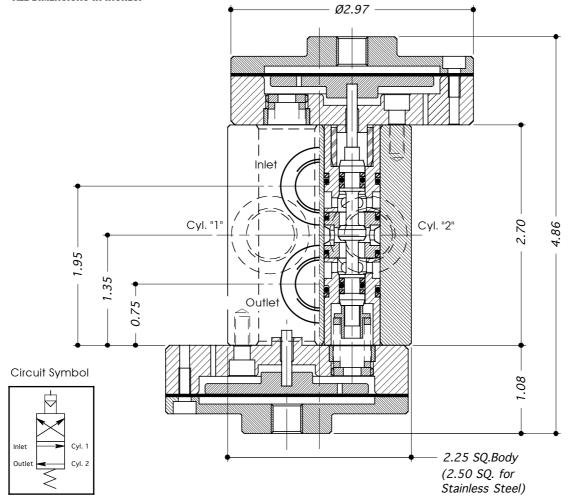
Type "C"

DIRECTIONAL CONTROL VALVE TYPE: 6B37-A3



Valves Ltd

- 2 POSN / 4 PORTED MILD STEEL ENP (ENIA / 220M07) VALVE WITH ACTUATOR TYPE "A3" FITTED.
- BODY MATERIAL OPTION: STAINLESS STEEL (316 / 1.4404)
- SUITABLE FOR LIQUID USE.
- FITTED WITH "HARD" SEATS.
- SEE SECTION 12 FOR DETAILS OF TYPE "A3" ACTUATOR.
- ALL DIMENSIONS IN INCHES.

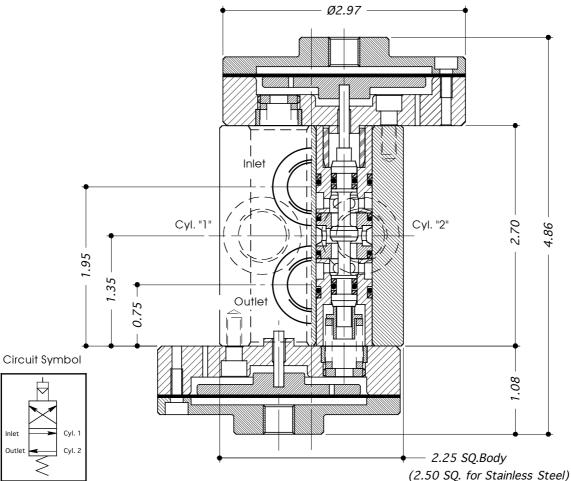


TECHNICAL SPECIFICATION		ORDERING Example
Material Option (non-std)	S = Stainless Steel (316/1.4404)	_
Valve Type:	6B37-A3	6B37-A3
Porting / Connection Options:	P = BSP (Parallel) N = NPT (Taper)	N
Max.Working Press: Liquid	10,000 psi	10К
Port Size:	3/8"	
Actuator:	Type: A3 (60 to 150 psi)	
Valve Seat Mat'l: Liquid	Stainless Steel - 431/1.4057	
Seal Material:	Viton (other materials available by reques	st)
CV Value:	0.44	
Dry Weight: (kg)	5.5	
Working Temperature Range:	-10°C to +100°C	

DIRECTIONAL CONTROL VALVE TYPE: 6B37-A3-G



- 2 POSN / 4 PORTED MILD STEEL ENP (EN1A / 1.4404) VALVE WITH ACTUATOR TYPE "A3" FITTED.
- BODY MATERIAL OPTION: STAINLESS STEEL (316 / 1.4404)
- SUITABLE FOR LIQUID OR GAS USE.
- FITTED WITH "SOFT" SEATS.
- SEE SECTION 12 FOR DETAILS OF TYPE "A3" ACTUATOR.
- ALL DIMENSIONS IN INCHES.

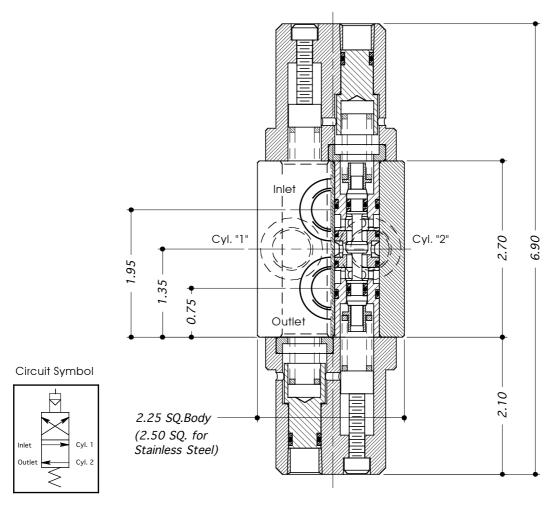


	(2.30 30. 101 318	anness Steer)
1	FECHNICAL SPECIFICATION	ORDERING Example
Material Option (non-std)	s = Stainless Steel (316/1.4404)	
Valve Type:	6B37-A3-G	6B37-A3-G
Porting / Connection Options:	P = BSP (Parallel) N = NPT (Taper)	N
Max.Working Press: Liquid/Gas	6,000 psi / 3,500 psi	6K
Port Size:	3/8"	
Actuator:	Type: A3 (60 to 150 psi)	
Soft Seated Valve:	G	
Valve Seat Mat'l: Liquid/Gas	Torlon	
Seal Material:	Viton (other materials available by request)	
CV Value:	0.44	
Dry Weight: (kg)	5.5	
Working Temperature Range:	-10°C to +80°C	

DIRECTIONAL CONTROL VALVE TYPE: 6B37-H



- 2 POSN / 4 PORTED MILD STEEL ENP (EN1A / 220M07) VALVE WITH ACTUATOR TYPE "H" FITTED.
- BODY MATERIAL OPTION: STAINLESS STEEL (316 / 1.4404)
- SUITABLE FOR LIQUID USE.
- FITTED WITH "HARD" SEATS.
- ALL DIMENSIONS IN INCHES.

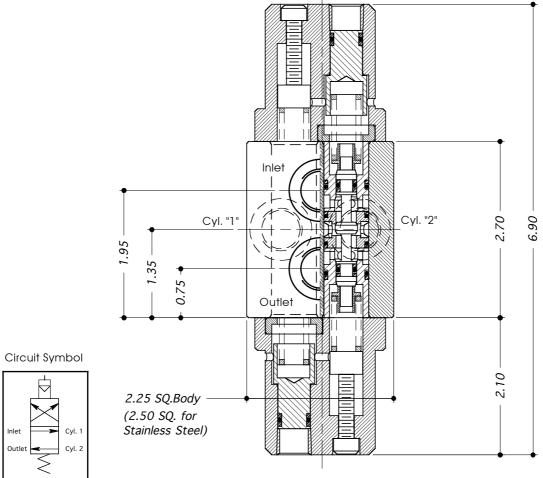


TECHNICAL SPECIFICATION		ORDERING Example
Material Option (non-std)	\$ = Stainless Steel (316/1.4404)	
Valve Type:	6В37-Н	6B37-H
Porting / Connection Options:	P = BSP (Parallel) N = NPT (Taper)	N
Max.Working Press: Liquid	10,000 psi	10K
Port Size:	3/8"	
Actuator:	Type: H (1,000 to 9,000 psi)	
Valve Seat Mat'l: Liquid	Stainless Steel - 431/1.4057	
Seal Material:	Viton (other materials available by request)	
CV Value:	0.44	
Dry Weight: (kg)	4.0	
Working Temperature Range:	-10°C to +120°C	

DIRECTIONAL CONTROL VALVE TYPE: 6B37-H-G



- 2 POSN / 4 PORTED MILD STEEL ENP (EN1A / 220M07) VALVE WITH ACTUATOR TYPE "H" FITTED.
- BODY MATERIAL OPTION: STAINLESS STEEL (316 / 1.4404)
- SUITABLE FOR LIQUID OR GAS USE.
- FITTED WITH "SOFT" SEATS.
- ALL DIMENSIONS IN INCHES.



TECHNICAL SPECIFICATION		ORDERING Example
Material Option (non-std)	s = Stainless Steel (316/1.4404)	
Valve Type:	6B37-H-G	6B37-H-G
Porting / Connection Options:	P = BSP (Parallel) N = NPT (Taper)	N
Max.Working Press: Liquid/Gas	6,000 psi / 3,500 psi	6K
Port Size:	3/8"	
Actuator:	Type: H (1,000 to 3,100 psi)	
Soft Seated Valve:	G	
Valve Seat Mat'l: Liquid/Gas	Torlon	
Seal Material:	Viton (other materials available by request)	
CV Value:	0.44	
Dry Weight: (kg)	4.0	
Working Temperature Range:	-10°C to +80°C	



SECTION 5: CHECK & SHUTTLE VALVES

Valves I td

BiS Valves offer an extensive range of check and shuttle valves. To obtain data sheets for the full range of check and shuttle valves, download the check and shuttle valve catalogue from **www.bisvalves.co.uk**.

Selection guide for check valves

	Page	Suitable for liquids	Suitable for gases	1/4" – 3/8" BSP / NPT ports	1/2" – 1" BSP/NPT ports	> 1" BSP/ NPT ports	Medium pressure ports	Cartridge installation	Manifold mount installation	Venting check valve	Thermal relief function
C25	4	✓	1	1							
C37	5	✓	✓	1							
C50	6	✓	✓		1						
C75	7	✓	✓		1						
C100	8	1	1		1						
C125	9	✓	✓			✓					
C150	10	✓	✓			✓					
NR25 (12K)	11	✓	✓	1			1				
NR25 (20K)	12	✓	✓				1				
NR37	13	✓	✓	1							
NR50 (12K)	14	✓	✓		1		1				
NR50 (20K)	15	✓	✓				1				
NR50M	16	✓	✓						1		
NR75	17	✓	✓		1						
NR100	18	1	1		1						
NR200	19	✓	✓			✓					
CC25	20	✓	✓					✓			
CC37	21	✓	✓					1			
CC50	22	✓	✓					✓			
CC75	23	✓	✓					✓			
CC100	24	1	✓					✓			
CV25	25	1	1	1						1	
YV25	26	1		1							1

Important – This is a guide to selecting products that may be suitable. The valve data sheet and application notes must be thoroughly reviewed prior to final selection. Please contact us if the options you require are not shown

Selection guide for shuttle valves

	Page	Suitable for liquids	Suitable for gases	1/4" – 3/8" ports	1/2" – 1" ports	Cartridge
SV25	27	✓		✓		
SV25C	28	1				1
SV50	29	✓	1		✓	

Important – This is a guide to selecting products that may be suitable. The valve data sheet and application notes must be thoroughly reviewed prior to final selection. Please contact us if the options you require are not shown



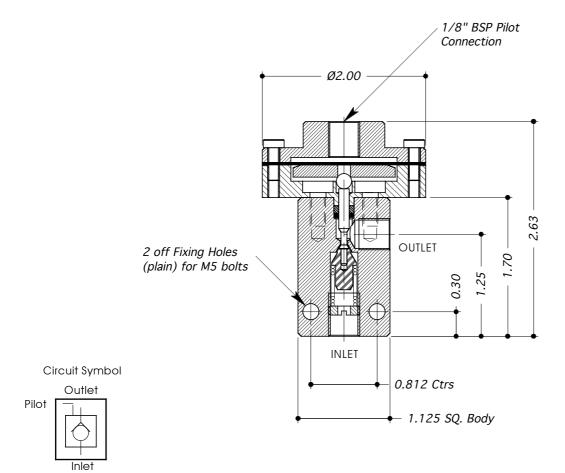
SECTION 6: PILOT OPERATED CHECK VALVES

1/8" 316 St.St. Midget Pilot Operated Check Valve, MWP: 4,000 psi Liquid/Gas Type: SVA12	6:1
3/8" 316 St.St. Pilot Operated Check Valve, MWP: 20,000 psi Liquid / 5,000 psi Gas Type: V1-37	6:2
1/8" 316 St.St. Stop Valve, Air Operated, MWP: 20,000 psi Liquid Type: B1-12	6:3
1/2" 316 St.St. Stop Valve, MWP: 20,000 psi Liquid Type: M1-50	6:4
1/2" Mild Steel Unloader Valve, MWP: 3,000 psi Liquid Type: UL75/50	6:5
3/4" Mild Steel Unloader Valve, MWP: Up to 5,500 psi Liquid Type: UL75	6:6
1/2" / 3/4" 316 St.St. Pilot Operated Check Valve, MWP: 12,000 psi Liquid Types: MS75/50, MS75	6:7
1/2" 316 St.St. Double Pilot Operated Check Valve, MWP: 6,000 psi Liquid Types: 2XPC50/37, 2XPC50	6:8
1/8" 316 St.St. Midget Lever Operated Check Valve, MWP: 2,000 psi Liquid/Gas Type: SVT12	6:9

MIDGET PILOT OPERATED CHECK VALVE TYPE: SVA12



- VALVE BODY STAINLESS STEEL (316 / 1.4404)
- ACTUATOR BODY STAINLESS STEEL (316 / 1.4404)
- SUITABLE FOR LIQUID OR GAS USE.
- ALL DIMENSIONS IN INCHES.

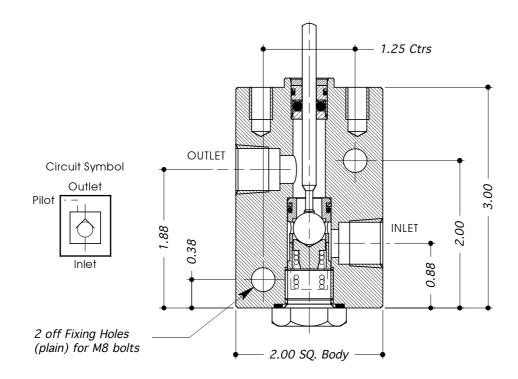


TECHNICAL SPECIFICATION					
Valve Type:	SVA12	SVA12			
Porting / Connection Options:	P = BSP (Parallel)	P			
Max.Working Press: Liquid/Gas	4,000 psi	4K			
Pilot Ratio:	40 : 1				
Diaphragm Material:	Neoprene				
Maximum Pilot Pressure:	100 psi				
Port Size: (Valve Body)	1/8"				
Valve Seat Mat'l: Liquid/Gas	Stainless Steel - 431/1.4057				
Seal Material:	Viton (other materials available by request)				
CV Value:	0.15				
Dry Weight: (kg)	1.2				
Working Temperature Range:	-10°C to +120°C				

PILOT OPERATED CHECK VALVE TYPE: V1-37



- 2 POSN / 2 PORTED STAINLESS STEEL (316 / 1.4404) VALVE WITH ACTUATOR OPTIONS.
- SUITABLE FOR LIQUID OR GAS USE.
- FITTED WITH "HARD" OR "SOFT" SEATS.
- ACTUATION TYPE SEE SECTION 12 FOR DETAILS.
- ALL DIMENSIONS IN INCHES.

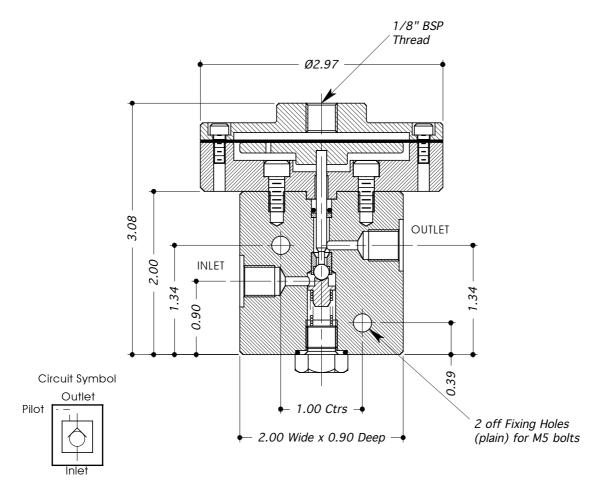


		TECHNICAL S	SPECIFICATION			ORDERING Example	
Valve Type	ə:		VI	-37		V1-37	
Porting / Connection Options:		P = BSP (Pa	P = BSP (Parallel) N = NPT (Taper) M = Manifold				
	Low Press. Pilot:	Types: H3 (500) psi Max)				
Actuator Options	High Press. Pilot:	Types: H0 (10)	K psi Max), H1 (1	OK psi Max), H3	(500 psi Max)	Н3	
Ophono	Mechanical:	Types: L, DL					
Soft Seated Valve: Gas		Torlon - G				G	
Hard Seated Valve: Liquid		Stainless Steel - 431/1.4057 (no ordering code required)					
Max.Working Press: Gas		5,000 psi				5K	
Max.Worki	ng Press: Liquid		5,000 psi	10,000 psi	20,000 psi	эк	
Pilot Ratio:	Act.Type: H0	10.6 : 1	4.7 : 1	10.6 : 1	18.8 : 1		
PIIOI RAIIO:	Act.Type: H1	3.1 : 1	1.4 : 1	3.1 : 1	5.4 : 1		
	Act.Type: H3	110:1	49 : 1	110:1	196 : 1		
Port Size:	-	3/8"					
Seal Mate	rial:	Viton (other materials available by request)					
CV Value:		0.75	0.99	0.75	0.28		
Dry Weight: (kg)		1.75					
Working Te	emperature Range:	-10°C to +120°C					

STOP VALVE TYPE: B1-12



- 2 POSN / 2 PORTED STAINLESS STEEL (316 / 1.4404) VALVE WITH AIR ACTUATOR (TYPE "A4")
- SUITABLE FOR LIQUID USE.
- FITTED WITH "HARD" SEATS.
- ALL DIMENSIONS IN INCHES.



TECHNICAL SPECIFICATION						
Valve Type:	B1-12*	B1-12				
Porting / Connection Options:	P = BSP (Parallel)	P				
Max.Working Press: Liquid	20,000 psi	20K				
Actuator Specification:	A4 (150 psi Max)					
Pilot Ratio:	250:1					
Port Size:	1/8"					
Valve Seat Mat'l: Liquid	Stainless Steel - 431/1.4057					
Seal Material:	Viton (other materials available by request)					
CV Value:	0.15					
Dry Weight: (kg)	2.5					
Working Temperature Range:	-10°C to +120°C					

Technical Specification Notes:-

^{*} This valve can be supplied fitted with a Manual Lever (non-standard).

Ordering Example: B1-12L. (details by request)

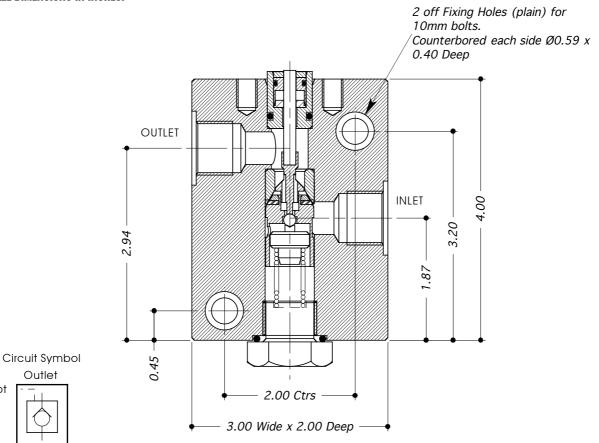
STOP VALVE TYPE: M1-50



- 2 POSN / 2 PORTED MILD STEEL ENP (EN1A / 220M07) VALVE WITH ACTUATOR OPTIONS.
- SUITABLE FOR LIQUID USE.

Pilot

- ACTUATION TYPE SEE SECTION 12 FOR DETAILS.
- ALL DIMENSIONS IN INCHES.

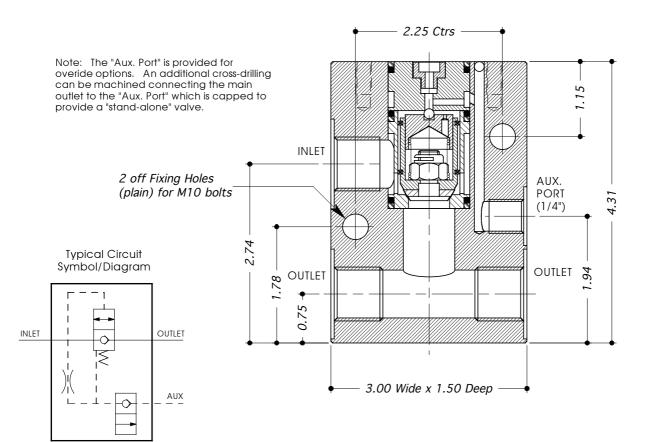


Inlet				
			TECHNICAL SPECIFICATION	ORDERING Example
Valve Type	∋:		M1-50	M1-50
Porting / C	onn	ection Options:	P = BSP (Parallel)	Р
	Lov	w Press. Pilot:	Types: H3 (125 psi MAX)	
Actuator Options	Hiç	nh Press. Pilot:	Types: H0 (10,000 psi MAX), H1 (10,000 psi MAX)	Н3
0,00	Me	echanical:	Types: L, DL	
Max.Worki	ax.Working Press: Liquid 20,000 psi		20,000 psi	20K
	Act.Type: H3		420 : 1	
Pilot Ratio:		Act.Type: H0	42:1	
		Act.Type: H1	12.3 : 1	
Port Size:			1/2"	
Valve Sea	t Ma	t'l: Liquid	Stainless Steel - 431/1.4057	
Seal Mater	rial:		Viton (other materials available by request)	
CV Value:			1.72	
Dry Weigh	t: (kç	j)	2.5	
Working Te	empe	erature Range:	-10°C to +80°C	

UNLOADER VALVE TYPE: UL75/50



- 2 POSN / 3 PORTED MILD STEEL ENP (EN1A / 220M07) VALVE WITH ACTUATOR OPTIONS.
- BODY MATERIAL OPTION: STAINLESS STEEL (316 / 1.4404)
- SUITABLE FOR LIQUID USE.
- ALL DIMENSIONS IN INCHES.



TECHNICAL SPECIFICATION					
Material Option (non-std)		S = Stainless Steel (AISI 316/1.4404)	S		
Valve Type:		UL75/50	UL75/50		
Porting / Connection Options:		P = BSP (Parallel) N = NPT (Taper)	Р		
Actuator	Low Press. Pilot:	Type: A4 = (150 psi Max) Pilot Ratio: 270:1	L		
Options	Mechanical: *	Types: L= Lever, PB= Push Button, R = Remote Operation			
Max.Working Press: Liquid		3,000 psi	3К		
Port Size:		1/2"			
Valve Seat	t Mat'l: Liquid	Stainless Steel - 316/1.4404			
Seal Mater	rial:	Viton (other materials available by request)			
CV Value:		1.98			
Dry Weight: (kg)		2.5			
Working Te	emperature Range:	-10°C to +80°C			

Technical Specification Notes:-

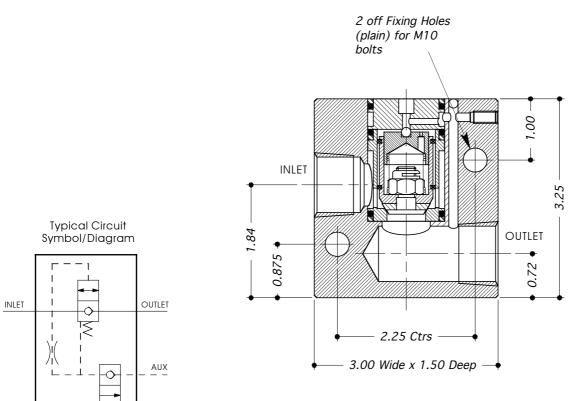
* Mechanical Actuators are "specials" only associated with the **UL75/50** valve.

Technical Data Sheets for individual valve/actuator assemblies are available upon request.

UNLOADER VALVE TYPE: UL75



- 2 POSN / 2 PORTED MILD STEEL ENP (EN1A / 220M07) VALVE WITH ACTUATOR OPTIONS.
- SUITABLE FOR LIQUID USE.
- ALL DIMENSIONS IN INCHES.



		TECHNICAL SPECIFICATION	ORDERING Example
Material O	ption (non-std)	A = Aluminium Alloy (HE30) S = Stainless Steel (AISI 316/1.4404)	
Valve Type	э:	UL75	UL75
Porting / C	Connection Options:	P = BSP (Parallel) N = NPT (Taper)	N
Actuator	Low Press. Pilot:	Type: A4 (150 psi Max) Pilot Ratio: 270:1	
Options	Mechanical: *	Types: L= Lever, PB= Push Button, R = Remote Operation	L
Max.Worki	ng Press: Liquid	4,500 psi (HE30 valve) 5,500 psi (AISI 316 valve) 3,000 psi (EN1A valve)	4.5K
Port Size:		3/4"	
Valve Sea	t Mat'l: Liquid	Stainless Steel - 316/1.4404	
Seal Mate	rial:	Viton (other materials available by request)	
CV Value:		1.98	
Dry Weight: (kg)		1.0	
Working Te	emperature Range:	-10°C to +80°C	

Technical Specification Notes:

C.0206.00.0062 09/07 Page 6:6

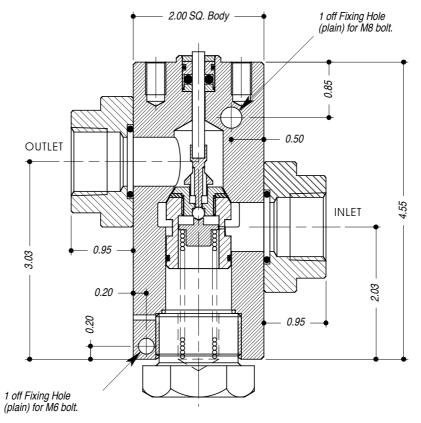
^{*} Mechanical Actuators are "specials" only associated with the **UL75** valve.

Technical Data Sheets for individual valve/actuator assemblies are available upon request.

PILOT OPERATED CHECK VALVE TYPES: MS75, MS75/50



- 2 POSN / 2 PORTED STAINLESS STEEL (316 / 1.4404) VALVE WITH ACTUATOR OPTIONS.
- SUITABLE FOR LIQUID USE.
- ACTUATION TYPE SEE SECTION 12 FOR DETAILS.
- ALL DIMENSIONS IN INCHES.



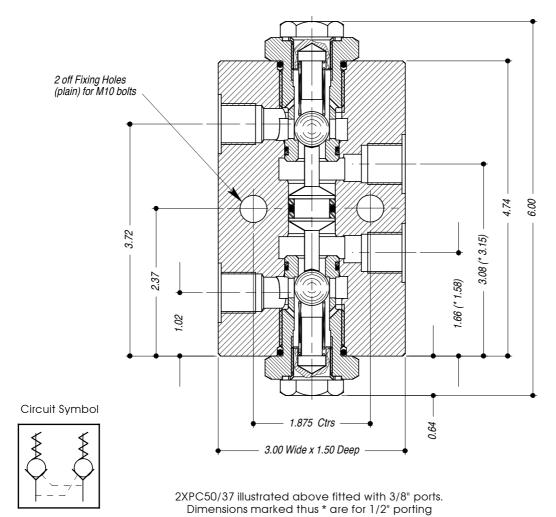
TECHNICAL SPECIFICATION			ORDERING Example		
Valve Type	∋:		MS75/50 MS75		MS75
Porting / Connection Options:		ection Options:	P = BSP (Parallel)	N = NPT (Taper)	N
Low Press. Pilot:		w Press. Pilot:	Types: H3 (60 - 150 psi Max)		
Actuator	Hig	gh Press. Pilot:	Types: H0 (10,000 psi Max), H1 (10,000 psi Max)		но
Options	Ме	echanical:	Types: L, DL		
Max.Worki	ng P	ress: Liquid	12,000 psi		12K
		Act.Type: H3	400 : 1	400 : 1	
Pilot Ratio:		Act.Type: H0	33 : 1	33 : 1	
	Act.Type: H1		9.6 : 1	9.6 : 1	
Port Size:			1/2"	3/4"	
Valve Sea	t Ma	t'I: Liquid	Stainless Stee	I - 316/1.4404	
Seal Mate	rial:		Viton (other materials	available by request)	
CV Value:			3.7	3.7	
Dry Weigh	t: (kç	3)	4.	0	
Working Te	empe	erature Range:	-10°C to		

DOUBLE PILOT OPERATED CHECK VALVE

TYPES: 2XPC50/37, 2XPC50



- STAINLESS STEEL (316 / 1.4404)
- SUITABLE FOR LIQUID USE.
- ALL DIMENSIONS IN INCHES.

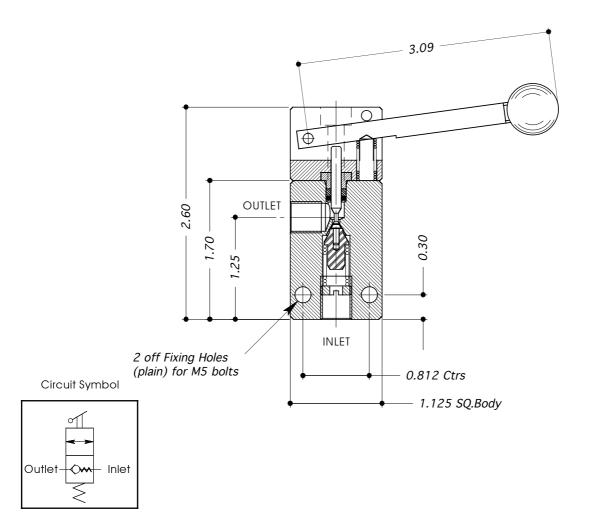


	TECHNICAL SPECIFICATION					
Valve Type:	2XPC50/37	2XPC50	2XPC50			
Porting / Connection Options:	onnection Options: C5 = CETOP5 P = BSP (Parallel) N = NPT (Taper)		P			
Max.Working Press: Liquid	6,0	6K				
Pilot Ratio:	2	.9:1				
Port Size:	3/8"	1/2"				
Valve Seat Mat'l: Liquid	Stainless Steel - 316/1.4404					
Seal Material:	Viton (other materials available by request)					
CV Value:		1.9				
Dry Weight: (kg)						
Working Temperature Range:	-10°C 1	to +120°C				

MIDGET LEVER OPERATED CHECK VALVE TYPE: SVT12



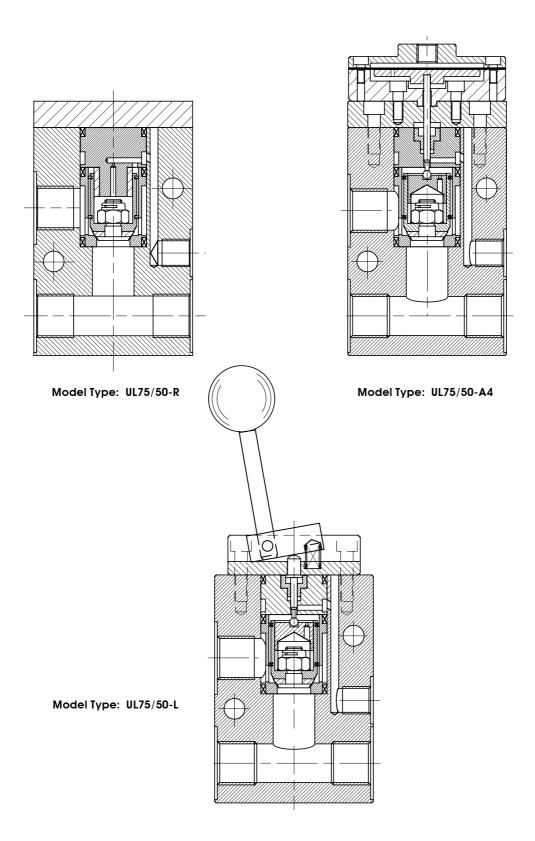
- VALVE BODY STAINLESS STEEL (316 / 1.4404)
- LEVER ACTUATOR BODY STAINLESS STEEL (316 / 1.4404)
- SUITABLE FOR LIQUID OR GAS USE.
- ALL DIMENSIONS IN INCHES.



TECHNICAL SPECIFICATION				
Valve Type:	SVT12	SVT12		
Porting / Connection Options:	P = BSP (Parallel)	P		
Max.Working Press: Liquid/Gas	2,000 psi	2K		
Port Size: (Valve Body)	1/8"			
Valve Seat Mat'l: Liquid/Gas	Stainless Steel - 431/1.4057			
Seal Material:	Viton (other materials available by request)			
CV Value:	0.15			
Dry Weight: (kg)	1.2			
Working Temperature Range:	-10°C to +120°C			

TYPICAL EXAMPLES OF UNLOADER VALVES TYPE "UL75/50" FITTED WITH ACTUATORS







SECTION 7: RELIEF VALVES

COMPLIANT WITH THE PRESSURE EQUIPMENT DIRECTIVE (PED) 97/23/EC.

1/4" to 1" 316 St.St. Safety Relief Valve (L.P.), Setting Range: 10 to 600 psi Liquid/Gas Types: \$25, \$37, \$50, \$75, \$100	7:1
1/4" 316 St.St. Safety Relief Valve (L.P.), Setting Range: 10 to 280 psi Liquid/Gas Type: SM25UF-RG	7:2
1/4" to 1" 316 St.St. Safety Relief Valve (L.P.), Setting Range: 10 to 600 psi Liquid/Gas Types: T\$25, T\$37, T\$50, T\$75, T\$100	7:3
1/4" 316 St.St. Cartridge Relief Valve (L.P.) Setting Range: 10 to 145 psi Liquid/Gas Type: TS25C	7:4
1/4" 316 St.St. Relief Valve (H.P.), Setting Range: 400 to 2,000 psi Liquid Type: HS25	7:5
1/4" 316 St.St. Relief Valve (H.P.), Setting Range: 400 to 2,000 psi Liquid Type: HTS25	7:6
1/4" / 3/8" 316 St.St. Relief Valve (H.P.), Setting Range: 400 to 15,000 psi Liquid Types: RL25, RL37	7:7
1/4" / 3/8" 316 St.St. Relief Valve (H.P.), Setting Range: 1,000 to 6,000 psi Liquid/Gas Types: RL25-G, RL37-G	7:8
1/4" 316 St.St. Cartridge Relief Valve (H.P.), Setting Range: 400 to 15,000 psi Liquid Type: RL25C	7:9
1/4" 316 St.St. Relief Valve, Manifold Mounted (H.P.), Setting Range: 400 to 15,000 psi Liquid Type: RL25M	7:10
1/2" 316 St.St. Relief Valve (H.P), Setting Range: 200 to 15,000 psi Liquid Type: RL50	7:11
1/2" 316 St.St. Relief Valve (H.P.), Setting Range: 1,000 to 6,000 psi Liquid/Gas Type: RL50-G	7:12
1/2" 316 St.St. Relief Valve, Manifold Mounted (H.P.), Setting Range: 400 to 15,000 psi Liquid Type: RL50M	7:13
3/4" 316 St.St. Relief Valve (H.P.), Setting Range: 200 to 15,000 psi Liquid Type: RL75	7:14
3/4" 316 St.St. Relief Valve (H.P.) Setting Range: 1,000 to 6,000 psi Liquid Type: RL75-G	7:15
3/4" 316 St.St. Cartridge Relief Valve (H.P.), Setting Range: 200 to 15,000 psi Liquid Type: PRV75C	7:16
1" 316 St.St. Relief Valve (H.P.), Setting Range: 700 to 3,000 psi Liquid Type: RL100	7:17
1" 316 St.St. Relief Valve (H.P.), Setting Range: 700 to 3.000 psi Liquid/Gas Type: RL100-G	7:18

SAFETY RELIEF VALVE (L.P.) TYPES: \$25, \$37, \$50, \$75, \$100

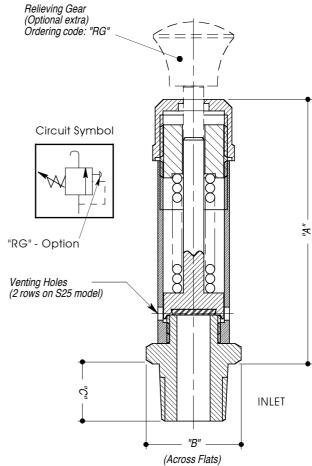


- PRESSURE EQUIPMENT DIRECTIVE (PED) 97/23/EC APPROVED.
- **STAINLESS STEEL (316 / 1.4404)**
- **MATERIAL OPTION: BRASS.**
- SUITABLE FOR LIQUID OR GAS USE.
- VENTING TO ATMOSPHERE.
- ALL DIMENSIONS IN INCHES.
- It is NOT recommended to operate this valve below 10 psi. (0.7 Bar).
- Stated pressure is maximum setting. Lower settings are available by using a range of different springs. Please confirm when ordering.
- Leaktight when 90% of "set pressure" is applied.
- Repeatability ±3% of "set pressure".
- Re-seating within 7.5% of "cracking pressure". (Pre-set cracking pressure is optional) State details when ordering.

SAFETY RELIEF VALVE SPRING RANGE TABLE
Valve Type: S25, BS25
0 - 2B , 2 - 10B , 8 - 15B , 13 - 26B , 23 - 40B (B = Bar)
Valve Type: \$37, B\$37
0.7 - 2B , 2 - 7B , 6 - 12B , 11 - 25B , 20 - 40B (B = Bar)
Valve Type: \$50, B\$50
0.7 - 2B , 2 - 7B , 6 - 12B , 11 - 25B , 20 - 40B (B = Bar)
Valve Type: \$75, B\$75
0.7 - 2B , 2 - 7B , 6 - 12B , 11 - 25B , 20 - 40B (B = Bar)
Valve Type: \$100
0.7 - 10B , 8 - 18B (B = Bar)

Select the Spring Range from the above table and add the number in 'BOLD' text (e.g. 12B) to the end of the Model Code.



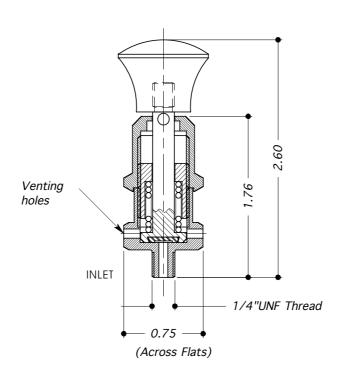


		TECHNI	ICAL SPECIFICAT	ION			ORDERING Example
Material Option ((non-std)		B = Brass N/A				
Valve Type:		\$25	\$37	\$50	\$75	\$100	\$25
Porting / Connec	tion Options:		P = BSP (Pai	allel) N = N	NPT (Taper)		N
Valve Options:			RG =	Relieving Ge	ar		RG
Pressure/Spring C	Options:		Se	ee table abov	re		10B
Max.Working Pre	ss: Liquid/Gas		580) psi		260 psi	
Orifice Size:		Ø5mm	Ø9.8mm	Ø9.8mm	Ø9.8mm	Ø20.8mm	
Port Size:		1/4"	3/8"	1/2"	3/4"	1.0"	
Valve Seat Mate	rial:	Stainless Steel - 316/1.4404					
Seal Material:		Viton (other materials available by request)					
Dry Weight: (kg)		0.2	0.25	0.3	0.35	1.0	
Working Temper	ature Range:	-10°C to +160°C					
	Length "A"	2.50"	3.30"	3.30"	3.30"	4.95"	
Dimension (ins)	"B" A/Flats	0.750"	1.01"	1.01"	1.30"	1.86"	
	Length "C"	0.50"	0.60"	0.60"	0.75"	1.00"	

SAFETY RELIEF VALVE (L.P.) TYPE: SM25UF-RG



- PRESSURE EQUIPMENT DIRECTIVE (PED) 97/23/EC APPROVED.
- STAINLESS STEEL (316 / 1.4404)
- SUITABLE FOR LIQUID OR GAS USE.
- VENTING TO ATMOSPHERE.
- ALL DIMENSIONS IN INCHES.



Circuit Symbol



TECHNICAL SPECIFICATION					
Valve Type:	SM25UF-RG	SM25UF-RG			
Porting / Connection Options:	UNF = Unified Fine Thread (no ordering code req'd)				
Pressure/Spring Options:	0.7 - 5B , 5 - 19B (B = Bar)	19B			
Max.Working Press: Liquid/Gas	280 psi				
Orifice Size:	Ø2.5mm				
Connection Size:	1/4"				
Valve Seat Material:	Stainless Steel - 316/1.4404				
Seal Material:	Viton (other materials available by request)				
Dry Weight: (kg)	0.1				
Working Temperature Range:	-10°C to +160°C				

SAFETY RELIEF VALVE (L.P.) TYPES: TS25, TS37, TS50, TS75, TS100

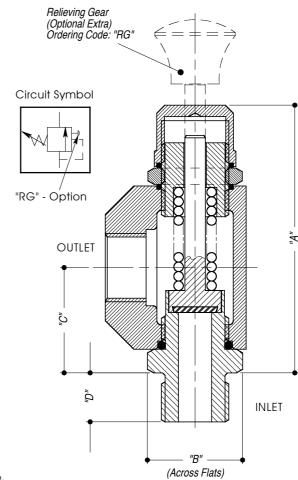


Valves Lta

- PRESSURE EQUIPMENT DIRECTIVE (PED) 97/23/EC APPROVED.
- STAINLESS STEEL (316 / 1.4404)
- SUITABLE FOR LIQUID OR GAS USE.
- ALL DIMENSIONS IN INCHES.
- It is NOT recommended to operate this valve below 10 psi. (0.7 Bar).
- Stated pressure is maximum setting.
 Lower settings are available by using a range of different springs. Please confirm when ordering.
- Leaktight when 90% of "set pressure" is applied.
- Repeatability ±3% of "set pressure".
- Re-seating within 7.5% of "cracking pressure". (Pre-set cracking pressure is optional)
 State details when ordering.
- Maximum Outlet pressure 145 psi. (10 bar).
 Note: Back pressure is additive to the Inlet setting pressure.

SAFETY RELIEF VALVE SPRING RANGE TABLE				
Valve Type: T\$25				
0.7 - 2B , 2 - 10B , 8 - 15B , 13 - 26B , 23 - 40B (B = Bar)				
Valve Type: TS37				
0.7 - 2B , 2 - 7B , 6 - 12B , 11 - 25B , 20 - 40B (B = Bar)				
Valve Type: TS50				
0.7 - 2B , 2 - 7B , 6 - 12B , 11 - 25B , 20 - 40B (B = Bar)				
Valve Type: T\$75				
0.7 - 2B , 2 - 7B , 6 - 12B , 11 - 25B , 20 - 40B (B = Bar)				
Valve Type: T\$100				
0.7 - 10B , 8 - 18B , 18 - 28B (B = Bar)				

Select the Spring Range from the above table and add the number in 'BOLD' text (e.g. 12B) to the end of the Model Code.



TECHNICAL SPECIFICATION						ORDERING Example	
Valve Type:		TS25	* TS37	TS50	T\$75	T\$100	TS25
Porting / Connec	tion Options:		P = BSP (Pa	rallel) N = I	NPT (Taper)		N
Valve Options:			RG	= Relieving G	ear		
Pressure/Spring C	options:		Se	ee table abov	re		10B
Max.Working Pre	ss: Liquid/Gas		580) psi		400 psi	
Orifice Size:		Ø5mm	Ø9.8mm	Ø9.8mm	Ø9.8mm	Ø20.8mm	
Port Size:		1/4"	3/8"	1/2"	3/4"	1.0"	
Valve Seat Mate	rial:	Stainless Steel - 316/1.4404					
Seal Material:		Viton (other materials available by request)					
Dry Weight: (kg)		0.2	0.25	0.3	0.35	2.0	
Working Tempero	ature Range:	-10°C to +120°C					
	Length "A"	2.50"	3.30"	3.30"	3.30"	4.95"	
Dimension (ins)	"B" A/Flats	0.750"	1.01"	1.01"	1.30"	1.86"	
	Length "C"	0.730"	1.43"	1.39"	1.44"	1.85"	
	Length "D"	0.450"	0.60"	0.70"	0.75"	0.81"	

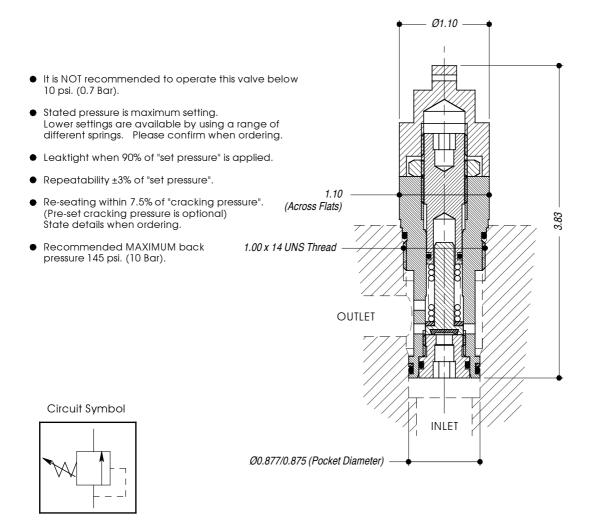
Technical Specification Notes:

^{*} The **TS37** valve is fitted with a 1/2" Female Outlet and 3/8" Male Inlet Port as standard.

CARTRIDGE RELIEF VALVE (L.P.) TYPE: TS25C



- PRESSURE EQUIPMENT DIRECTIVE (PED) 97/23/EC APPROVED.
- STAINLESS STEEL (316 / 1.4404)
- SUITABLE FOR LIQUID OR GAS USE.
- FOR USE IN SUITABLE CAVITY HOUSING. (details on request)
- ALL DIMENSIONS IN INCHES.

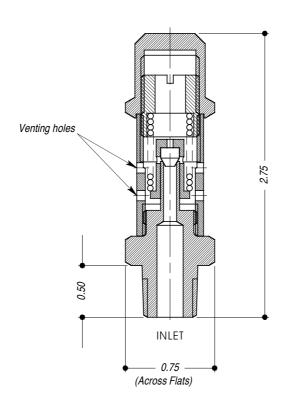


TECHNICAL SPECIFICATION		
Valve Type:	T\$25C	TS25C
Pressure/Spring Options:	0.7 - 2B , 2 - 10B (B = Bar)	10B
Max.Working Press: Liquid/Gas:	580 psi	
Valve Seat Material:	Stainless Steel - 316/1.4404	
Seal Material:	Viton (other materials available by request)	
Dry Weight (kg)	0.4	
Working Temperature Range:	-10°C to +100°C	

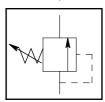
RELIEF VALVE (H.P.) TYPE: HS25



- PRESSURE EQUIPMENT DIRECTIVE (PED) 97/23/EC APPROVED.
- STAINLESS STEEL (316 / 1.4404)
- SUITABLE FOR LIQUID OR GAS USE.
- VENTING TO ATMOSPHERE
- ALL DIMENSIONS IN INCHES.



Circuit Symbol



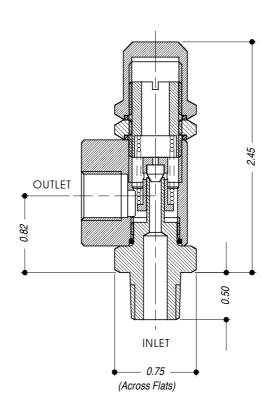
Spring range available: 400 - 2,000 psi

_	TECHNICAL SPECIFICATION			
Valve Type:	HS25			
Porting / Connection Options:	P = BSP (Parallel) N = NPT (Taper)	N		
Valve Options:	PM = Pressure Maintaining (fitted with ball seal)			
Max.Working Press: Liquid	2,000 psi			
Orifice Size:	Ø3.2mm			
Port Size:	1/4"			
Valve Seat Mat'l: Liquid	Stainless Steel - 316/1.4404			
Seal Material:	Viton (other materials available by request)			
Dry Weight: (kg)	0.22			
Working Temperature Range:	-10°C to +120°C			

RELIEF VALVE (H.P.) TYPE: HTS25



- PRESSURE EQUIPMENT DIRECTIVE (PED) 97/23/EC APPROVED.
- STAINLESS STEEL (316 / 1.4404)
- SUITABLE FOR LIQUID OR GAS USE.
- ALL DIMENSIONS IN INCHES.



Circuit Symbol



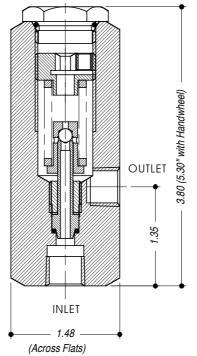
Spring range available: 400 - 2,000 psi

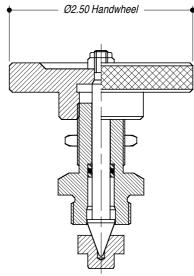
	TECHNICAL SPECIFICATION						
Valve Type:	HTS25						
Porting / Connection Options:	P = BSP (Parallel) N = NPT (Taper)	N					
Valve Option:	PM = Pressure Maintaining (fitted with ball seal)						
Valve Option:	EH = External Adjustment						
Max.Working Press: Liquid	2,000 psi						
Orifice Size:	Ø3.2mm						
Port Size:	1/4"						
Valve Seat Mat'l: Liquid	Stainless Steel - 316/1.4404						
Seal Material:	Viton (other materials available by request)						
Dry Weight: (kg)	0.22						
Working Temperature Range:	-10°C to +120°C						

RELIEF VALVE (H.P.) TYPES: RL25, RL37



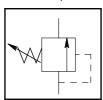
- PRESSURE EQUIPMENT DIRECTIVE (PED) 97/23/EC APPROVED.
- STAINLESS STEEL (316 / 1.4404)
- SUITABLE FOR LIQUID USE.
- ALL DIMENSIONS IN INCHES.
- Leaktight when 90% of "set pressure" is applied.
- Repeatability ±5% of "set pressure".
- Re-seating within 20% of "cracking pressure". (Pre-set cracking pressure is optional)
 State details when ordering.
- Recommended MAXIMUM back pressure 1,000 psi. (70 Bar).
- Mounting details for the RL25-E only. Hole panel dia: Ø0.75" Panel thickness: 0.125" to 0.250"





Handwheel (external) Adjustment assembly. (Optional extra) Ordering Code: **E**

Circuit Symbol



TECHNICAL SPECIFICATION			ORDERING Example
Valve Type:	RL25	RL37	RL25
Porting / Connection Options:	Options: P = BSP (Parallel) N = NPT (Taper)		N
("AE" threads fitted only to the INLET port)	44AE (1/4" O.D. Tube) 56AE (3/8" C	D.D. Tube) 81AE (9/16" O.D. Tube)	N
Autoclave Outlet Port Options:	25N (1/4" NPT)	37N (3/8" NPT)	
Valve Options:	E = Handwheel (e)	rternal) Adjustment	
Working Media: (std)	Oil / Water Glycol Duty	(no ordering code req'd)	
Working Media: (options)	WD = Water Duty	SWD = Sea Water Duty	
Press. Range:	0.4K - 1.6K psi, 1K - 4K psi, 3K	- 9K psi, 8K - 15K psi Max W.P.	9K
Orifice Size:	Ø0.	125"	
Port Size:	1/4"	3/8"	
Valve Seat Mat'l: (standard)	Stainless Steel - 4	40C (liquid use)	
Valve Seat Mat'l: (options)	1.4542 St.Steel - Water Duty	Inconel - Sea Water Duty	
Seal Material:	Viton (other materials	available by request)	
Dry Weight: (kg)	1.2	1.2	
Working Temperature Range:	-10°C to	+120°C	
Flow Rate:	Contact factor	ory for details	

Technical Specification Notes:-

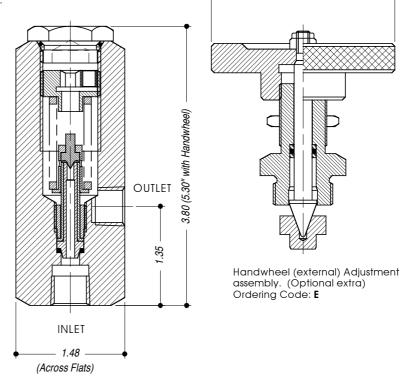
^{*} Other materials available (Monel, Inconel, Hastelloy) subject to PED approval.

RELIEF VALVE (H.P.) TYPES: RL25-G, RL37-G



Ø2.50 Handwheel

- PRESSURE EQUIPMENT DIRECTIVE (PED) 97/23/EC APPROVED.
- STAINLESS STEEL (316 / 1.4404)
- SUITABLE FOR LIQUID OR GAS USE.
- ALL DIMENSIONS IN INCHES.
- Leaktight when 90% of "set pressure" is applied.
- Repeatability ±5% of "set pressure".
- Re-seating within 20% of "cracking pressure". (Pre-set cracking pressure is optional)
 State details when ordering.
- Recommended MAXIMUM back pressure 1,000 psi. (70 Bar).
- Mounting details for the RL25-E only.
 Hole panel dia: Ø0.75"
 Panel thickness: 0.125" to 0.250"



Circuit Symbol



TECHNICAL SPECIFICATION		ORDERING Example	
Valve Type:	RL25	RL37	RL25
Porting / Connection Options:	P = BSP (Parallel)	N = NPT (Taper)	N
("AE" threads fitted only to the INLET port)	44AE (1/4" O.D. Tube) 56AE (3/8" (D.D. Tube) 81AE (9/16" O.D. Tube)	IN
Autoclave Outlet Port Options:	25N (1/4" NPT)	37N (3/8" NPT)	
Valve Options:	E = Handwheel (e)	kternal) Adjustment	
Soft Seated Valve:	G		G
Press. Range:	1K - 6K psi Max W.P		6K
Orifice Size:	Ø0.093"		
Port Size:	1/4"	3/8"	
Valve Seat Material:	Torl	Torlon	
Seal Material:	Viton (other materials available by request)		
Dry Weight: (kg)	1.2		
Working Temperature Range:	-10°C to		
Flow Rate:	Contact factor	ory for details	

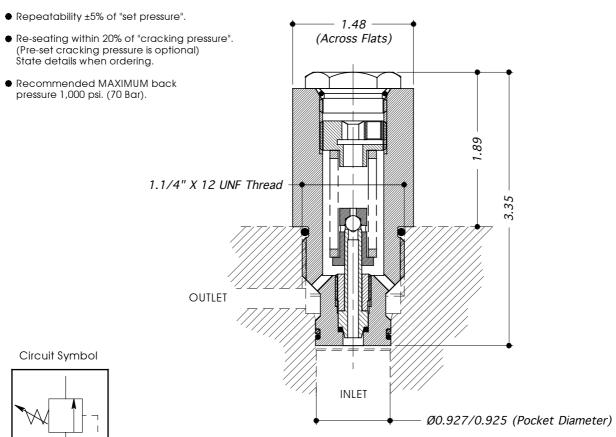
Technical Specification Notes:-

^{*} Other materials available (Monel, Inconel, Hastelloy) subject to PED approval.

CARTRIDGE RELIEF VALVE (H.P.) TYPE: RL25C



- PRESSURE EQUIPMENT DIRECTIVE (PED) 97/23/EC APPROVED.
- STAINLESS STEEL (316 / 1.4404)
- SUITABLE FOR LIQUID USE.
- FOR USE IN SUITABLE CAVITY HOUSING. (details on request)
- ALL DIMENSIONS IN INCHES.
- Leaktight when 90% of "set pressure" is applied.

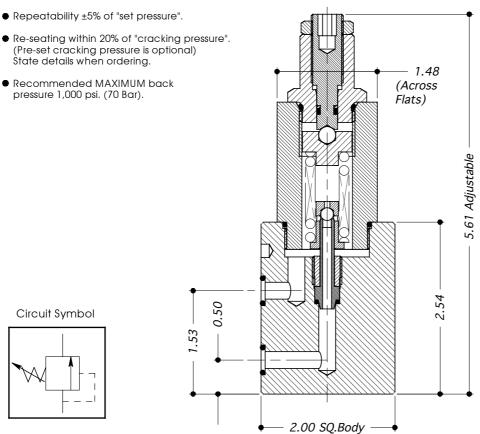


TECHNICAL SPECIFICATION		ORDERING Example
Valve Type:	RL25C	RL25C
Working Media: (standard)	Oil / Water Glycol Duty (no ordering code req'd)	
Working Media: (options)	WD = Water Duty SWD = Sea Water Duty	
Press. Range:	0.4K - 1.6K psi, 1K - 4K psi, 3K - 9K psi, 8K - 15K psi Max W.P.	9K
Orifice Size:	Ø0.125"	
Valve Seat Mat'l: (standard)	Stainless Steel - 440C (liquid use)	
Valve Seat Mat'l: (options)	1.4542 St.Steel - Water Duty Inconel - Sea Water Duty	
Seal Material:	Viton (other materials available by request)	
Dry Weight: (kg)	0.7	
Working Temperature Range:	-10°C to +80°C	
Flow Rate:	Contact factory for details	

RELIEF VALVE (H.P.) TYPE: RL25M



- PRESSURE EQUIPMENT DIRECTIVE (PED) 97/23/EC APPROVED.
- STAINLESS STEEL (316 / 1.4404)
- SUITABLE FOR LIQUID USE.
- MANIFOLD MOUNTED.
- ALL DIMENSIONS IN INCHES.
- Leaktight when 90% of "set pressure" is applied.

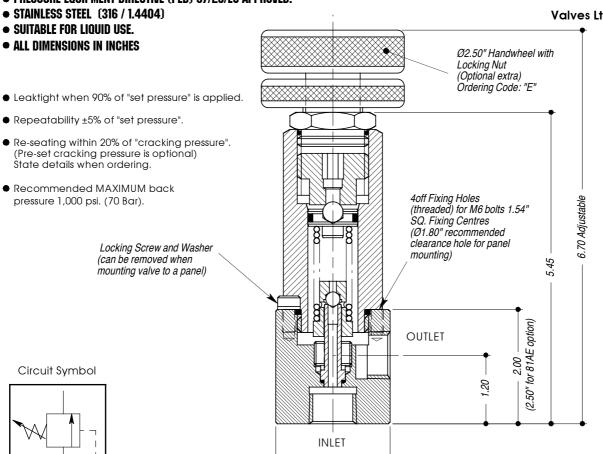


TECHNICAL SPECIFICATION		ORDERING Example
Valve Type:	RL25M	RL25M
Working Media: (standard)	Oil / Water Glycol Duty (no ordering code req'd)	
Working Media: (options)	WD = Water Duty SWD = Sea Water Duty	
Press. Range:	0.4K - 1.6K psi, 1K - 4K psi, 3K - 9K psi, 8K - 15K psi Max W.P.	9К
Orifice Size:	Ø0.125"	
Port Size:	Manifold mounted	
Valve Seat Mat'l: (standard)	Stainless Steel - 440C (liquid use)	
Valve Seat Mat'l: (options)	1.4542 St.Steel - Water Duty Inconel - Sea Water Duty	
Seal Material:	Viton (other materials available by request)	
Dry Weight: (kg)	1.8	
Working Temperature Range:	-10°C to +80°C	
Flow Rate:	Contact factory for details	

RELIEF VALVE (H.P.) TYPE: RLSO



• PRESSURE EQUIPMENT DIRECTIVE (PED) 97/23/EC APPROVED.



	TECHNICAL SPECIFICATION		ORDERING Example
Valve Type:	RL50		RL50
Porting / Connection Options:	P = BSP (Parallel)	N = NPT (Taper)	N
("AE" threads fitted only to the INLET port)	56AE (3/8" O.D. Tube)	81AE (9/16" O.D. Tube)	N
Autoclave Outlet Port Options:	50N (1/	(2" NPT)	
Valve Options:	E = Handwheel (e	xternal) Adjustment	
Working Media: (standard)	Oil / Water Glycol Duty ((no ordering code req'd)	
Working Media: (options)	WD = Water Duty	SWD = Sea Water Duty	
Press. Range:	200 - 1.6K psi, 1 - 5K psi	4K - 15K psi Max W.P.	5K
Orifice Size:	Ø6.0mm	Ø4.1mm	
Port Size:	1/2	2"	
Valve Seat Mat'l: (standard)	Stainless Steel - 440C (liquid use)		
Valve Seat Mat'l: (options)	1.4542 St.Steel - Water Duty		
Seal Material:	Viton (other materials available by request)		
Dry Weight: (kg)	1.75		
Working Temperature Range:	-10°C to		
Flow Rate:	Contact fact	ory for details	

2.00 SQ. Body -

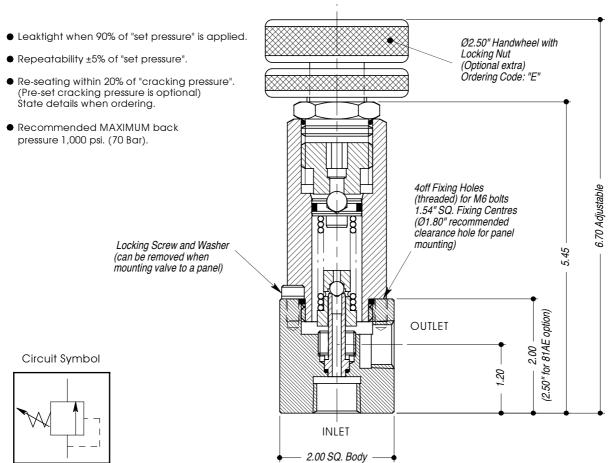
Technical Specification Notes:-

^{*} Other materials available (Monel, Inconel, Hastelloy) subject to PED approval.

RELIEF VALVE (H.P.) TYPE: RL50-G



- PRESSURE EQUIPMENT DIRECTIVE (PED) 97/23/EC APPROVED.
- STAINLESS STEEL (316 / 1.4404)
- SUITABLE FOR LIQUID AND GAS USE.
- ALL DIMENSIONS IN INCHES



<u>-</u>	· · · · · · · · · · · · · · · · · · ·	
	TECHNICAL SPECIFICATION	ORDERING Example
Valve Type:	RL50	RL50
Porting / Connection Options:	\mathbf{P} = BSP (Parallel) \mathbf{N} = NPT (Taper)	N
("AE" threads fitted only to the INLET port)	56AE (3/8" O.D. Tube) 81AE (9/16" O.D. Tube	N
Autoclave Outlet Port Options:	50N (1/2" NPT)	
Valve Options:	E = Handwheel (external) Adjustment	·
Soft Seated Valve:	G	G
Press. Range:	200 - 1.6K psi 1 - 6K psi Max W	.р. 6К
Orifice Size:	Ø3.8mm	
Port Size:	1/2"	
Valve Seat Material:	Torlon	
Seal Material:	Viton (other materials available by reque	est)
Dry Weight: (kg)	1.75	
Working Temperature Range:	-10°C to +80°C	
Flow Rate:	Contact factory for details	

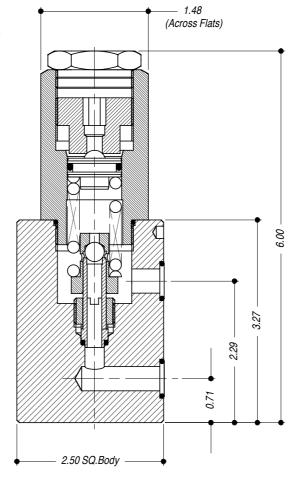
Technical Specification Notes:-

^{*} Other materials available (Monel, Inconel, Hastelloy) subject to PED approval.

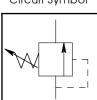
RELIEF VALVE (H.P.) TYPE: RL50M



- PRESSURE EQUIPMENT DIRECTIVE (PED) 97/23/EC APPROVED.
- STAINLESS STEEL (316 / 1.4404)
- SUITABLE FOR LIQUID USE.
- MANIFOLD MOUNTED.
- ALL DIMENSIONS IN INCHES.
- Leaktight when 90% of "set pressure" is applied.
- Repeatability ±5% of "set pressure".
- Re-seating within 20% of "cracking pressure". (Pre-set cracking pressure is optional)
 State details when ordering.
- Recommended MAXIMUM back pressure 1,000 psi. (70 Bar).



Circuit Symbol

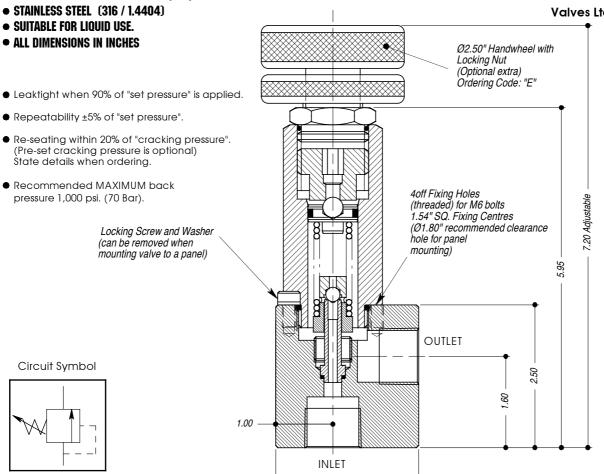


TECHNICAL SPECIFICATION		ORDERING Example		
Valve Type:	RL50M		RL50M	
Working Media: (standard)	Oil / Wate	Oil / Water Glycol Duty (no ordering code req'd)		
Working Media: (options)	WD = W	ater Duty	SWD = Sea Water Duty	
Press. Range:	200 - 1.6K psi,	1 - 5K psi	4K - 15K psi Max W.P.	5K
Orifice Size:	Ø6.0m	m	Ø4.1mm	
Port Size:		Manifol	d mounted	
Valve Seat Mat'l: (standard)	S	Stainless Steel - 440C (liquid use)		
Valve Seat Mat'l: (options)	1.4542 St.Stee	1.4542 St.Steel - Water Duty Inconel - Sea Water Duty		
Seal Material:	Viton (other materio	als available by request)	
Dry Weight: (kg)			2.0	
Working Temperature Range:		-10°C	C to +80°C	
Flow Rate:		Contact fa	ctory for details	

RELIEF VALVE (H.P.) TYPE: RL75







	TECHNICAL SPECIFICATION		ORDERING Example	
Valve Type:	RL75		RL75	
Porting / Connection Options: ("AE" threads fitted only to the INLET port)	P = BSP (Parallel) N = NPT (Taper) 103AE (3/4" O.D. Tube)	N	
Autoclave Outlet Port Options:	75N (3,	/4" NPT)		
Valve Options:	E = Handwheel (e	external) Adjustment		
Working Media: (standard)	Oil / Water Glycol Duty ((no ordering code req'd)		
Working Media: (options)	WD = Water Duty SWD = Sea Water Duty			
Press. Range:	200 - 1.6K psi, 1 - 5K psi	4K - 15K psi Max W.P.	5K	
Orifice Size:	Ø6.0mm	Ø4.1mm		
Port Size:	3/-	4"		
Valve Seat Mat'l: (standard)	Stainless Steel - 4	140C (liquid use)		
Valve Seat Mat'l: (options)	1.4542 St.Steel - Water Duty	1.4542 St.Steel - Water Duty Inconel - Sea Water Duty		
Seal Material:	Viton (other materials available by request)			
Dry Weight: (kg)	2.00			
Working Temperature Range:	-10°C to +120°C			
Flow Rate:	Contact fact	ory for details	1	

2.50 SQ. Body

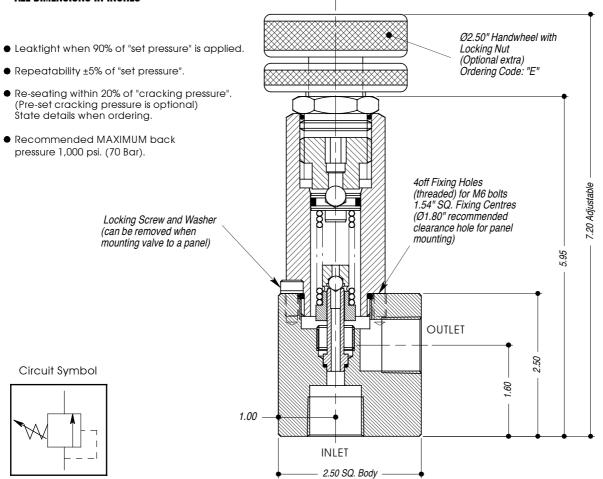
Technical Specification Notes:

^{*} Other materials available (Monel, Inconel, Hastelloy) subject to PED approval.

RELIEF VALVE (H.P.) TYPE: RL75-G



- PRESSURE EQUIPMENT DIRECTIVE (PED) 97/23/EC APPROVED.
- STAINLESS STEEL (316 / 1.4404)
- SUITABLE FOR LIQUID AND GAS USE.
- ALL DIMENSIONS IN INCHES



TECHNICAL SPECIFICATION		ORDERING Example
Valve Type:	RL75	RL75
Porting / Connection Options: ("AE" threads fitted only to the INLET port)	P = BSP (Parallel) N = NPT (Taper) 103AE (3/4" O.D. Tube)	N
Autoclave Outlet Port Options:	75N (3/4" NPT)	
Valve Options:	E = Handwheel (external) Adjustment	
Soft Seated Valve:	G	
Press. Range:	1 - 6K psi Max W.P.	
Orifice Size:	Ø3.8mm	
Port Size:	3/4"	
Valve Seat Material:	Torlon	
Seal Material:	Viton (other materials available by request)	
Dry Weight: (kg)	2.0	
Working Temperature Range:	-10°C to +80°C	
Flow Rate:	Contact factory for details	

Technical Specification Notes:-

^{*} Other materials available (Monel, Inconel, Hastelloy) subject to PED approval.

CARTRIDGE RELIEF VALVE (H.P.) TYPE: PRV75C



- PRESSURE EQUIPMENT DIRECTIVE (PED) 97/23/EC APPROVED.
- STAINLESS STEEL (316 / 1.4404)
- SUITABLE FOR LIQUID USE.

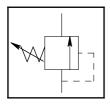
 \bullet FOR USE IN SUITABLE CAVITY HOUSING. (details on request)

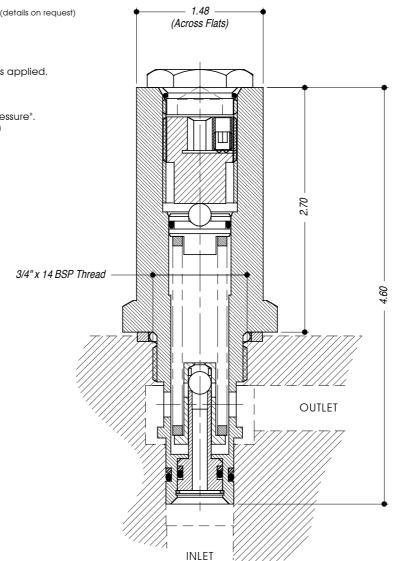


• Leaktight when 90% of "set pressure" is applied.

- Repeatability ±5% of "set pressure".
- Re-seating within 20% of "cracking pressure". (Pre-set cracking pressure is optional)
 State details when ordering.
- Recommended MAXIMUM back pressure 1,000 psi. (70 Bar).





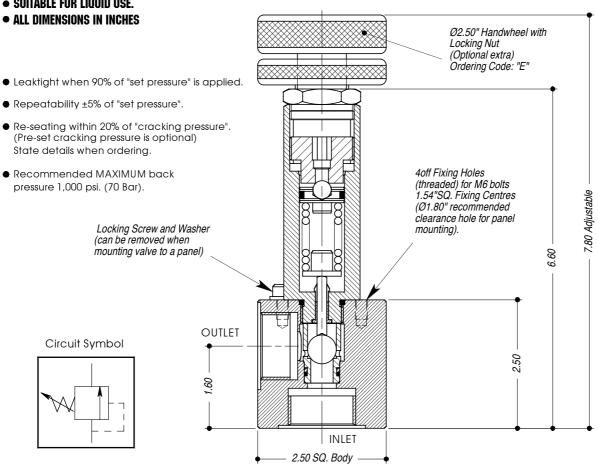


TECHNICAL SPECIFICATION		ORDERING Example
Valve Type:	PRV75C	
Working Media: (standard)	Oil / Water Glycol Duty (no ordering code req'd)	
Press. Range:	1K - 3K psi 2.5 - 6K Max W.P.	3К
Orifice Size:	Ø4.1mm	
Valve Seat Mat'l: (standard)	Silver Steel KEA 108 (liquid use)	
Seal Material:	Nitrile (other materials available by request)	
Dry Weight: (kg)	0.6	
Working Temperature Range:	-30°C to +105°C	
Flow Rate:	Contact factory for details	

RELIEF VALVE (H.P.) TYPE: RL100



- PRESSURE EQUIPMENT DIRECTIVE (PED) 97/23/EC APPROVED.
- STAINLESS STEEL (316 / 1.4404)
- SUITABLE FOR LIQUID USE.



TECHNICAL SPECIFICATION		ORDERING Example
Valve Type:	RL100	RL100
Porting / Connection Options:	P = BSP (Parallel) N = NPT (Taper)	N
Valve Options:	E = Handwheel (external) Adjustment	
Working Media: (standard)	Oil / Water Glycol Duty (no ordering code req'd)	
Press. Range:	0.4K - 1K psi, 0.7K - 3K psi Max W.P.	3K
Orifice Size:	Ø0.437"	
Port Size:	1.0"	
Valve Seat Mat'l: (standard)	Stainless Steel - 440C (liquid use)	
Seal Material:	Viton (other materials available by request)	
Dry Weight: (kg)	2.75	
Working Temperature Range:	-10°C to +120°C	
Flow Rate:	Contact factory for details	

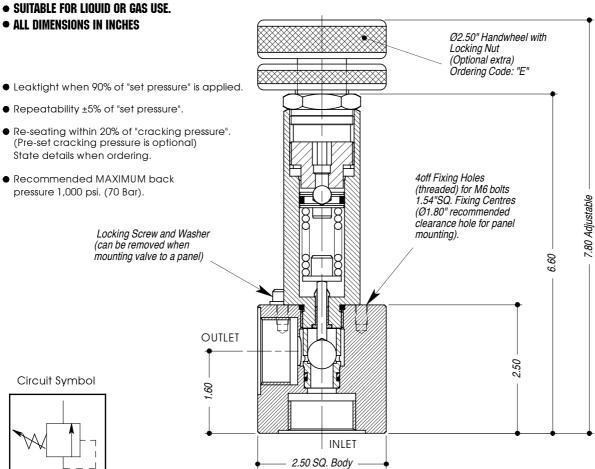
Technical Specification Notes:-

* Other materials available (Monel, Inconel, Hastelloy) subject to PED approval.

RELIEF VALVE (H.P.) TYPE: RL100-G



- PRESSURE EQUIPMENT DIRECTIVE (PED) 97/23/EC APPROVED.
- STAINLESS STEEL (316 / 1.4404)



TECHNICAL SPECIFICATION		ORDERING Example
Valve Type:	RL100	RL100
Porting / Connection Options:	P = BSP (Parallel) N = NPT (Taper)	N
Valve Options:	E = Handwheel (external) Adjustment	
Soft Seated Valve:	G	G
Press. Range:	0.4K - 1K psi, 0.7K - 3K psi Max W.P.	3 K
Orifice Size:	Ø0.437"	
Port Size:	1.0"	
Valve Seat Material:	Torlon	
Seal Material:	Viton (other materials available by request)	
Dry Weight: (kg)	2.75	
Working Temperature Range:	-10°C to +80°C	
Flow Rate:	Contact factory for details	

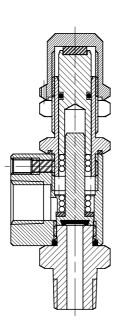
Technical Specification Notes:-

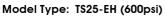
^{*} Other materials available (Monel, Inconel, Hastelloy) subject to PED approval.

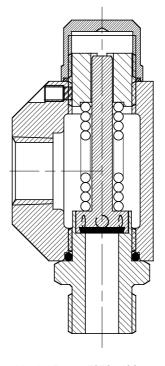
TYPICAL EXAMPLES OF LOW PRESSURE RELIEF VALVES



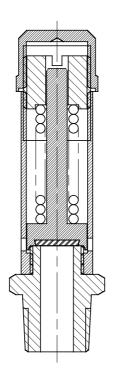
Valves Ltd



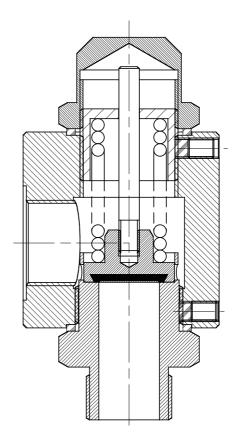




Model Type: T\$50 (600psi)



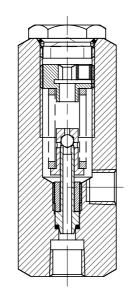
Model Type: \$50 (600psi)



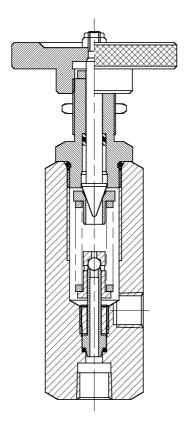
Model Type: T\$100 (260psi)

TYPICAL EXAMPLES OF HIGH PRESSURE RELIEF VALVES

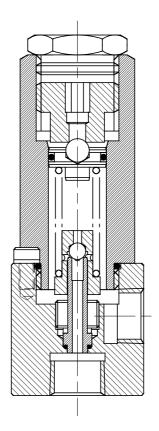




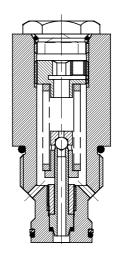
Model Type: RL25 (15K)



Model Type: RL25-E (15K)



Model Type: RL50 (15K)



Model Type: RL25C (15K)



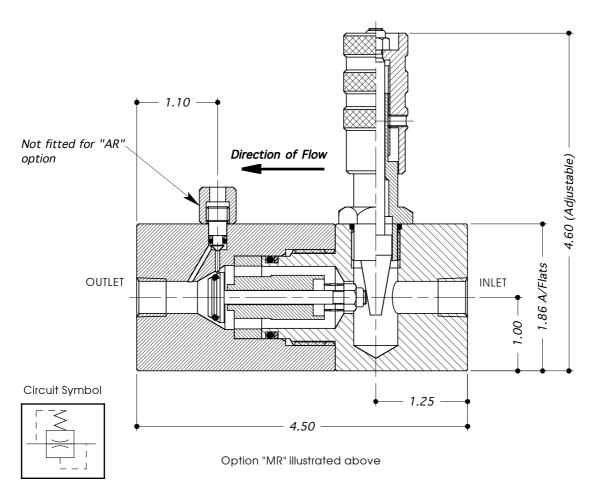
SECTION 8: EXCESS FLOW VALVES

1/4" / 3/8" 316 St.St. Excess Flow Valve, MWP: 6,000 psi Liquid / 4,000 psi Gas Types: ER25, ER37	:	8:1
1/4" to 1-1/2" 316 St.St. Excess Flow Valve, MWP: 6.000 psi Liquid / 4.000 psi Gas Types; R25, R37, R50, R75, R100, R150		8:2

EXCESS FLOW VALVE TYPES: ER25, ER37

- STAINLESS STEEL (316 / 1.4404)
- SUITABLE FOR LIQUID OR GAS USE.
- ALL DIMENSIONS IN INCHES



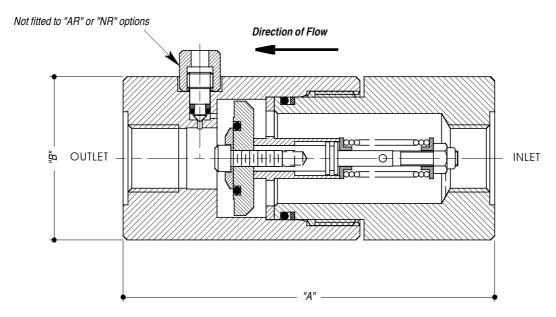


	TECHNICAL SPECIFICATION		ORDERING Example
Valve Type:	ER25	ER37	ER25
Porting / Connection Options:	P = BSP (Parallel)	N = NPT (Taper)	N
Valve Type Options:	MR = Manual Re-set AR = A	uto Re-set NR = Non Re-set	MR
Max.Working Pressure - Liquid	6,00	00 psi	6К
Max.Working Pressure - Gas	4,00	00 psi	J OK
Port Size:	1/4"	3/8"	
Valve Seat Mat'l: Liquid/Gas	Stainless Stee	el - 316/1.4404	
Seal Material:	Viton (other materials	s available by request)	
Dry Weight: (kg)	1.	75	
Working Temperature Range:	-10°C to) +110°C	
Closing DP: (Typically)	0.1 to	1 Bar	
Leak Rate:	Ze	ero	
Flow Rate: Liquid	up to 18	8 litres/min	
Flow Rate: Gas	500 Nm ³ /ho	ur @ 4,000 psi	

EXCESS FLOW VALVE TYPES: R25, R37, R50, R75, R100, R150



- STAINLESS STEEL (316 / 1.4404)
- SUITABLE FOR LIQUID OR GAS USE.
- ALL DIMENSIONS IN INCHES.



Option "MR" illustrated above

	TECI	HNICAL SPECI	FICATION				ORDERING Example
Valve Type:	R25	R37	R50	R75	R100	R150	R25
Porting / Connection Options:		P = BSP	(Parallel)	N = NPT (Taper)		P
Valve Type Options:	MR =	Manual Re-	set AR = A	uto Re-set	NR = Non [Re-set	MR
Flow Rate: Water (I/min)	2 - 10	2 - 10	5 - 40	5 - 40	10 - 79	2 - 190	LF *
Flow Rate: Air @ 276 Barg (Nm3/hr)	60 - 280	60 - 280	145 - 1140	145 - 1140	280 - 2260	280 - 5420	LF ^
Flow Rate: Water (I/min)		8 - 22		37 - 90	25 - 123	32 - 316	HF *
Flow Rate: Air @ 276 Barg (Nm3/hr)		229 - 630		1058 - 2250	710 - 3450	914 - 9000	MF^
Max.Working Pressure - Liquid		1	6,0	00 psi	ı	1	/1/
Max.Working Pressure - Gas		4,000 psi					6K
Port Size:	1/4"	3/8"	1/2"	3/4"	1.00"	1.50"	
Valve Seat Mat'l: Liquid/Gas		St	ainless Stee	el - 316/1.440	04		
Seal Material:		Viton (ot	her materials	available b	y request)		
Dry Weight: (kg)	1.3	1.3	1.5	1.5	1.8	1.8	
Working Temperature Range:			-10°C to	+120°C	I .	-	
Closing DP: (Typically)			0.5 tc	1 Bar			
Leak Rate:			Ze	ero			
Dimension (ins) - Length "A"	3.50"	3.50"	4.60"	4.60"	7.82"	7.82"	
Dimension (ins) - Length "B"	1.50"A/F	1.50"A/F	Ø2.0"	Ø2.0"	Ø3.0"	Ø3.0"	

Technical Specification Notes:

^{*} Other materials available (Monel, Inconel, Hastelloy) subject to PED approval.



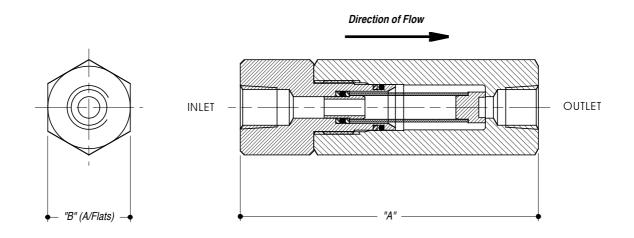
SECTION 9: FILTERS

1/4" to 2" 316 St.St. "In-Line" Filter, MWP: Up to 12,000 psi Liquid / 10,000 psi Gas Types: F25, F37, F50, F75, F100, F125, F150, F200	9:1
1/4" / 3/8" 316 St.St. Easy Replacement "In-Line" Filter, MWP: 8,000 psi Liquid / 4,000 psi Gas Types: EF25, EF37	9:2
1/2" 316 St.St. Easy Replacement "In-Line" Filter, MWP: 8,000 psi Liquid / 4,000 psi Gas Type: EF50	9:3
1/2" 316 St.St. Easy Replacement "In-Line" Filter with DP Indicator, MWP: 8,000 psi Liquid, 4,000 psi Gas Type: EF50-DP	9:4
3/4" / 1" 316 St.St. Easy Replacement "In-Line" Filter, MWP: 8,000 psi Liquid / 4,000 psi Gas Types: EF100, EF100/75	9:5
1/2" 316 St.St. Simplex Filter, MWP: 6,000 psi Liquid Type: SF50	9:6
1/2" 316 St.St. Duplex Filter, MWP: 6,000 psi Liquid Type: DF50	9:7/9:8

"IN-LINE" FILTER TYPES: F25, F37, F50, F75, F100, F125, F150, F200



- STAINLESS STEEL (316 / 1.4404)
- SUITABLE FOR LIQUID OR GAS USE.
- ALL DIMENSIONS IN INCHES.

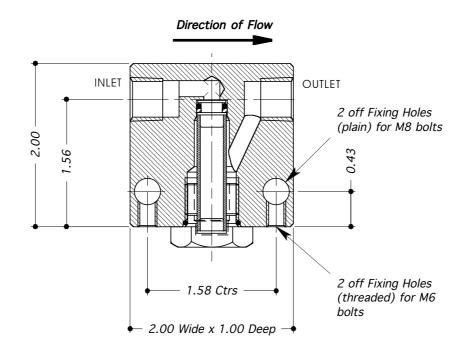


	TEC	CHNICAL S	PECIFICAT	ION					ORDERING Example
Filter Type:	F25	F37	F50	F75	F100	F125	F150	F200	F25
Porting / Connection Options:		Р	= BSP (Pc	arallel)	N = NP	T (Taper))		N
Micron Rating:		2	.5, 5, 10, 2	20, 50, 10	00, 200 N	(Micror	ns)		2.5 M
Max.Working Pressure - Liquid		12k	(psi		9Kpsi		6Kpsi		101/
Max.Working Pressure - Gas	10Kpsi	6Kpsi	10Kpsi	6Kpsi	4Kpsi		3Kpsi		12K
Port Size:	1/4"	3/8"	1/2"	3/4"	1.0"	1.1/4"	1.1/2"	2.0"	
Seal Material:		Vitor	n (other n	naterials	availab	le by rec	luest)		
Dry Weight (kg)	0.35	0.30	1.0	0.8	1.4	4.5	4.3	4.1	
Working Temperature Range:				-10°C to	+120°C				
Filter Area (sq.ins)	1.3	1.3	4.5	4.5	6.5	15.5	15.5	15.5	
Filter Element Material:		St	ainless St	eel (316	/1.4404)	Rigid Me	sh		
Max Diff. Press (DP) Bar (element)	20	20	10	10	10	10	10	10	
Dimension (ins) - Length "A"	3.50"	3.50"	4.50"	4.50"	5.50"	7.80"	7.80"	7.80"	
Dimension (ins) - "B" (A/Flats)	1.01"	1.01"	1.48"	1.48"	1.86"	Ø3.0"	Ø3.0"	Ø3.0"	

"IN-LINE" FILTER TYPES: EF25, EF37

- STAINLESS STEEL (316 / 1.4404)
- SUITABLE FOR LIQUID OR GAS USE.
- EASY REPLACEMENT FILTERS.
- ALL DIMIENSIONS IN INCHES.



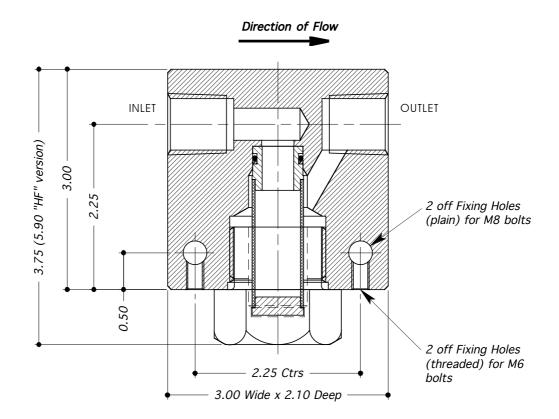


	TECHNICAL SPECIFICATION		ORDERING Example
Filter Type:	EF25	EF37	EF25
Porting / Connection Options:	P = BSP (Parallel)	N = NPT (Taper)	N
Micron Rating:	2.5, 5, 10, 20, 50, 100	D, 200 M (Microns)	2.5 M
Max.Working Pressure - Liquid	8,000	psi	8K
Max.Working Pressure - Gas	4,000	psi	- OK
Port Size:	1/4"	3/8"	
Seal Material:	Viton (other materials o	available by request)	
Dry Weight (kg)	0.5	5	
Working Temperature Range:	-10°C to	+120°C	
Filter Area (sq.ins)	1.3	}	
Filter Element Material:	Stainless Steel (3	316/1.4404) Rigid Mesh	
Max Diff. Press (DP) Bar (element)	20		

"IN-LINE" FILTER TYPE: EF50



- STAINLESS STEEL (316 / 1.4404)
- SUITABLE FOR LIQUID OR GAS USE.
- EASY REPLACEMENT FILTER.
- ALL DIMENSIONS IN INCHES.

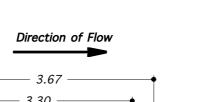


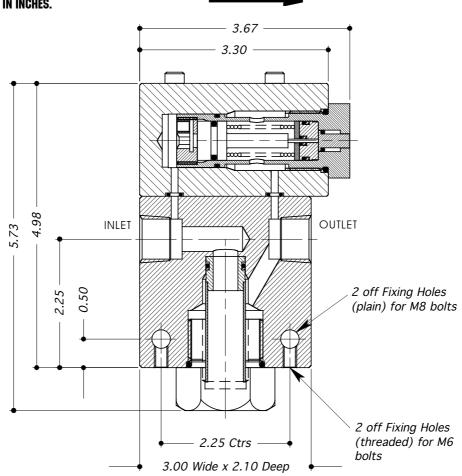
	TECHNICAL SPECIFICATION	ORDERING Example
Filter Type:	EF50	EF50
Porting / Connection Options:	P = BSP (Parallel) N = NPT (Taper)	N
Micron Rating:	2.5, 5, 10, 20, 50, 100, 200 M (Microns)	2.5 M
High Flow (extended filter element)	HF	
Max.Working Pressure - Liquid	8,000 psi	8к
Max.Working Pressure - Gas	4,000 psi	OK.
Port Size:	1/2"	
Seal Material:	Viton (other materials available by request)	
Dry Weight (kg)	2.5	
Working Temperature Range:	-10°C to +120°C	
Filter Area (sq.ins)	4.5	
Filter Element Material:	Stainless Steel (316/1.4404) Rigid Mesh	

"IN-LINE" FILTER TYPE: EF50-DP WITH DIFFERENTIAL PRESSURE (DP) INDICATOR



- STAINLESS STEEL (316 / 1.4404)
- SUITABLE FOR LIQUID OR GAS USE.
- EASY REPLACEMENT FILTER.
- "POP-OUT" FILTER CLOGGING INDICATOR.
- ALL DIMENSIONS IN INCHES.



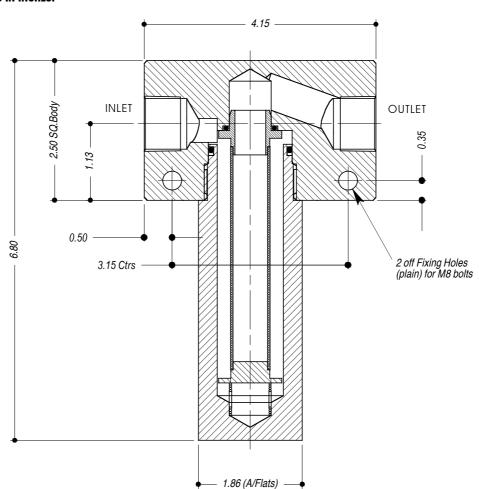


	TECHNICAL SPECIFICATION	ORDERING Example	
Filter Type:	EF50	EF50	
Porting / Connection Options:	P = BSP (Parallel) N = NPT (Taper)	N	
Micron Rating:	2.5, 5, 10, 20, 50, 100, 200 M (Microns)	2.5 M	
Max Diff. Press (DP) Bar (element)	7	DP7	
Max.Working Pressure - Liquid	8,000 psi	8к	
Max.Working Pressure - Gas	4,000 psi	or	
Port Size:	1/2"		
Seal Material:	Viton (other materials available by request)		
Dry Weight (kg)	2.5		
Working Temperature Range:	-10°C to +120°C		
Filter Area (sq.ins)	4.5		
Filter Element Material:	Stainless Steel (316/1.4404) Rigid Mesh		

"IN-LINE" FILTER TYPE: EF100, EF100/75



- STAINLESS STEEL (316 / 1.4404)
- SUITABLE FOR LIQUID OR GAS USE.
- EASY REPLACEMENT FILTER.
- ALL DIMENSIONS IN INCHES.



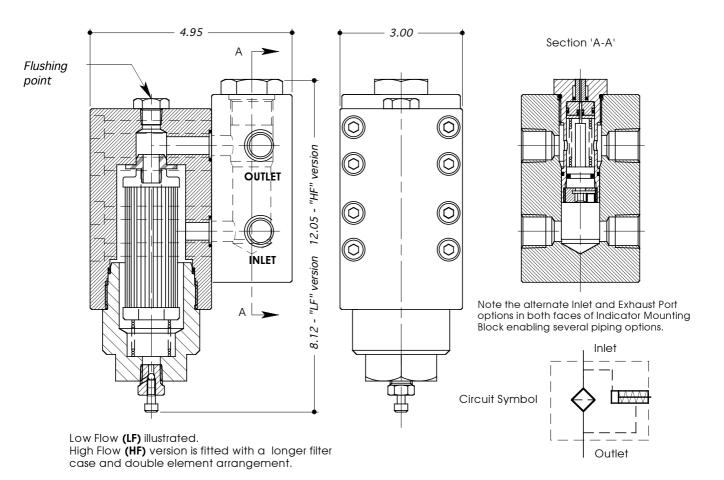
Direction of Flow

	TECHNICAL SPECIFICATION		ORDERING Example
Filter Type:	EF100	EF100/75	EF100
Porting / Connection Options:	P = BSP (Parallel)	N = NPT (Taper)	Р
Micron Rating:	2.5, 5, 10, 20, 50, 10	00, 200 M (Microns)	2.5 M
Max.Working Pressure - Liquid	8,00	0 psi	01/
Max.Working Pressure - Gas	4,00	0 psi	
Port Size:	1.0"	3/4"	
Seal Material:	Viton (other materials	available by request)	
Dry Weight (kg)	5	.5	
Working Temperature Range:	-10°C to) +120°C	
Filter Area (sq.ins)	7	.4	
Filter Element Material:	Stainless Steel (316	/1.4404) Rigid Mesh	
Max Diff. Press (DP) Bar (element)]	0	

SIMPLEX FILTER TYPE: SF50

- STAINLESS STEEL (316 / 1.4404)
- SUITABLE FOR LIQUID USE.
- "POP-OUT" FILTER CLOGGING INDICATOR.
- ALL DIMENSIONS IN INCHES.





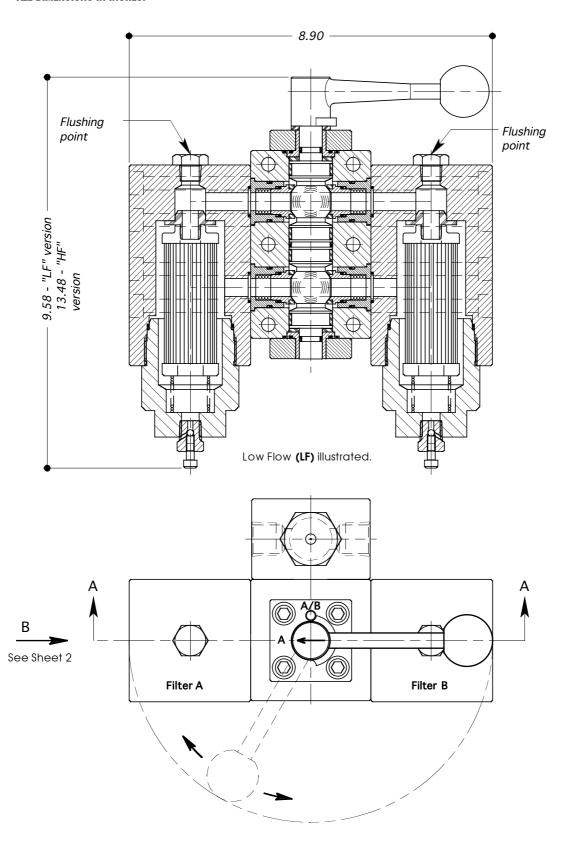
	TECHNICAL SPECIFICATION	ORDERING Example
Filter Type:	SF50	SF50
Porting / Connection Options:	P = BSP (Parallel) N = NPT (Taper)	N
Micron Rating:	3, 5, 10, 20, 50 M (Micron)	20M
Indicator Type:	"DP" = Visual 'pop-out' "BP" = Visual 'pop-out' with by-pass	DP
Differential Press (DP) Bar:	3, 5 or 7	7
Flow Rate:	30 L/Min (Standard) (" HF " High Flow = 50 L/Min)	
Max.Working Pressure: (Liquid)	6,000 psi	6K
Port Size:	1/2"	
Cv Value: (See Note)	3.02	
Dry Weight: (kg)	8.6	
Seal Material:	Viton (other materials available by request)	1
Working Temperature Range:	-10°C to +110°C	

Cv Value Note: The figures quoted are for the basic assembly without elements fitted. For total loss including elements forward details of Specific Gravity, Viscosity and Flow Rate to our Technical Department.

DUPLEX FILTER TYPE: DF50 Sheet 1 of 2

- STAINLESS STEEL (316 / 1.4404)
- SUITABLE FOR LIQUID USE.
- "POP-OUT" FILTER CLOGGING INDICATOR.
- ALL DIMENSIONS IN INCHES.



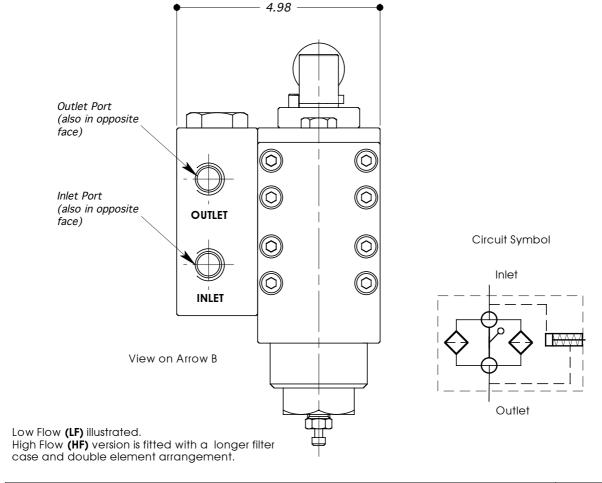


Page 9:7

DUPLEX FILTER TYPE: DF50 Sheet 2 of 2

- STAINLESS STEEL (316 / 1.4404)
- SUITABLE FOR LIQUID USE.
- "POP-OUT" FILTER CLOGGING INDICATOR.
- ALL DIMENSIONS IN INCHES.





TECHNICAL SPECIFICATION		ORDERING Example
Filter Type:	DF50	DF50
Porting / Connection Options:	P = BSP (Parallel) N = NPT (Taper)	N
Micron Rating:	3, 5, 10, 20, 50M (Microns)	20M
Indicator Type:	"DP" = Visual 'pop-out' "BP" = Visual 'pop-out' with by-pass	DP
Differential Press (DP) Bar:	3, 5 or 7	7
Flow Rate:	30 L/Min (Standard) (" HF " High Flow = 50 L/Min)	
Max.Working Pressure: (Liquid)	6,000 psi	6K
Port Size:	1/2"	
Cv Value: (See Note)	2.37 / 2.97	
Dry Weight (kg)	20	
Seal Material:	Viton (other materials available by request)	
Working Temperature Range:	-10°C to +110°C	

Cv Value Note: The figures quoted are for the basic assembly without elements fitted. The first figure for single filter selected and second figure for both filters selected. For total loss including elements forward details of Specific Gravity, Viscosity and Flow Rate to our Technical Department.

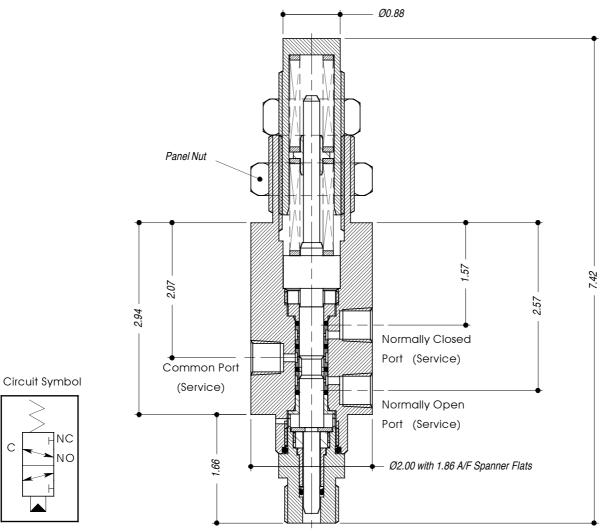


SECTION 10:	PRESSURE	SFNSING	VAI VFS
ULUIIUII IU.	IIILUUUIIL	ULITUIITU	URLULU

SENSING VALVE TYPES: 3SV25/37, 3SV25/50



- STAINLESS STEEL (316 / 1.4404)
- SUITABLE FOR LIQUID OR GAS USE.
- ALL DIMENSIONS IN INCHES.



	TECHNICAL SPECIFICATION		ORDERING Example
Valve Type:	3SV25/37	3\$V25/50	3SV25/37
Porting / Connections Options:	P = BSP (Parallel)	N = NPT (Taper)	N
Sensing Pressure Range:	0.1K - 1K psi, 0.9K -	3K psi, 2.8K - 6K psi	3К
Max.Control Press: Liquid/Gas	225	i psi	- sk
Sensing Port Connections:	3/8"	1/2"	
Service Ports: (3 off)	1/4" N	PT only	
Seal Material:	Viton (other materials	available by request)	
CV Value:	0.15	(Max)	
Dry Weight: (kg)	2	.5	
Working Temperature Range:	-10°C to) +120°C	

Sensing Port

IMPORTANT: This valve is <u>NOT</u> to be used as a "safety device" (pressure limiting) as defined in the Pressure Equipment Directive 97/23/EC. When the control function of this unit is being used to limit pressure within a system, safety devices such as "safety relief" or "relief" valves must be fitted. *(See Section 7 for details)*.



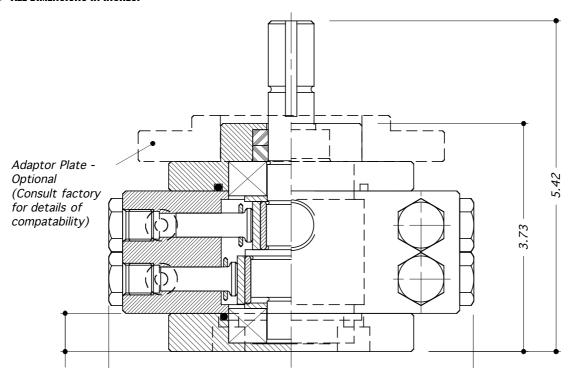
SECTION 11: PUMPS

H.P. RADIAL PISTON PUMP TYPES: 260PR & 520PR



- MILD STEEL (EN1A / 220M07)
- SUITABLE FOR MINERAL OIL USE.
- ALL DIMENSIONS IN INCHES.

0.63



- 5.50 Wide x 4.00 Deep -

Note: This unit can be used with certain water glycol fluids. Consult factory for details.

		TECHNICAL SPECIFICATION	1	ORDERING Example
Material Option	n (non-std)	Not	t Applicable	_
Pump Type:		260PR	520PR	520PR
Max.Working Pr	essure:	1	12,000 psi	12K
Connections:		Suction: 1/2" BSP	Discharge: 1/4" BSP	
Delivery	Off Load	0.35 Galls/min	0.68 Galls/min	
Rate:	On Load	0.20 Galls/min	0.48 Galls/min	
Power	Off Load	0.90 kW	1.00 kW	
Consumption:	On Load	2.90 kW	5.20 kW	
Pump - r.p.m.	ı		1440	
Working Fluid V	iscocity Range:	1	0 - 250 cSt.	
Suction: (Lift)		12" \	Water Gauge	
Dry Weight: (kg)		9.0	
Working Tempe	erature Range:	-10°C to +60°C (Oil)	-10°C to +40°C (other fluids)	
External Constr	uction:	Mild Stee	el (En1A / 220M07)	

Note: Delivery and Power consumption vary linearly with output pressure. Hence, Flow and Power consumption may be determined by linear interpolation between stated "off-load" and "on-load" (12,000 psi) figures.

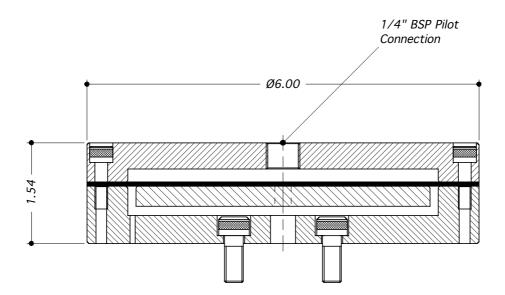


SECTION 12: ACTUATORS & SOLENOID THRUSTERS

316 St.St. Diaphragm Type Air Actuator, MWP: 150 psi Type: A1	12:1
316 St.St. Diaphragm Type Air Actuator, MWP: 150 psi Type: A2	12:2
316 St.St. Diaphragm Type Air Actuator, MWP: 150 psi Type: A3	12:3
316 St.St. Diaphragm Type Air Actuator, MWP: 150 psi Type: A4	12:4
316 St.St. Piston Type Hydraulic Actuator, MWP: 10,000 psi Type: H0	12:5
316 St.St. Piston Type Hydraulic Actuator, MWP: 10,000 psi Type: H1	12:6
316 St.St. Piston Type Hydraulic or Air Actuator, MWP: 500 psi Type: H3	12:7
316 St.St. Manual Lever Actuator Type: L & DL	12:8
316 St.St. Cam Roller Actuator Type: C0	12:9
316 St.St. Cam Pin Actuator Type: C1	12:10
Hazardous Area (Atex Approved) Solenoid Thruster Type: STEX1	12:11
316 St.St. Solenoid Thruster for Sub-sea Use Type: SW	12:12
316 St.St. Solenoid Thruster Type: HC	12:13
316 St St. Solenoid Thruster Type: KC.	12:14

- LOW PRESSURE OPERATION
- STAINLESS STEEL (316 / 1.4404)
- ALL DIMENSIONS IN INCHES.





Technical Specification Note:-

* The Maximum Pilot Pressure is for the above Actuator design only.

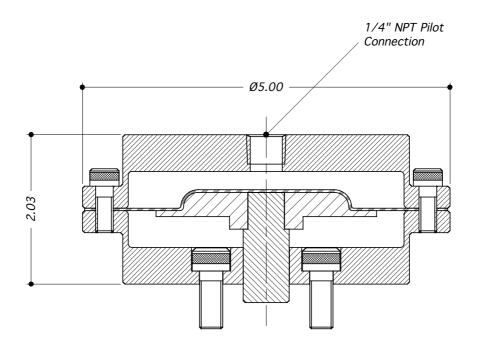
Different applications may limit the Maximum Pilot Pressure due to the design of the Valve Body being used. Check with the individual Valve Body technical specification sheets for details.

TECHNICAL SPECIFICATION		ORDERING Example
Actuator Type:	A1	A1
Pilot Port Size:	1/4"	
Thread Form: (Pilot supply)	BSP (Parallel)	
Maximum Pilot Pressure: *	150 psi	
Diaphragm Material:	Neoprene	
Dry Weight (kg)	1.3	1
Working Temperature Range:	-10°C to +100°C	1

C.2021.00.0001 09/07 Page 12:1

- LOW PRESSURE OPERATION.
- STAINLESS STEEL (316 / 1.4404)
- ALL DIMENSIONS IN INCHES.





Technical Specification Note:-

* The Maximum Pilot Pressure is for the above Actuator design only.

Different applications may limit the Maximum Pilot Pressure due to the design of the Valve Body being used.

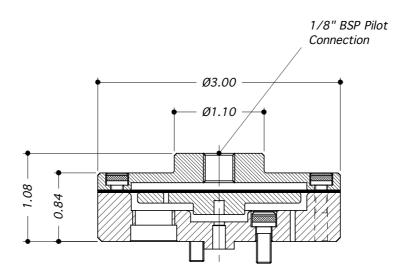
Check with the individual Valve Body technical specification sheets for details.

TECHNICAL SPECIFICATION		ORDERING Example
Actuator Type:	A2	A2
Pilot Port Size:	1/4"	
Thread Form: (Pilot supply)	NPT (Taper)	
Maximum Pilot Pressure: *	150 psi	
Diaphragm Material:	Nitrile (with Nylon fabric reinforcement)	
Dry Weight (kg)	0.5	
Working Temperature Range:	-10°C to +100°C	

C.2022.00.0001 09/07 Page 12:2



- LOW PRESSURE OPERATION
- STAINLESS STEEL (316 / 1.4404)
- ALL DIMENSIONS IN INCHES.



Technical Specification Note:-

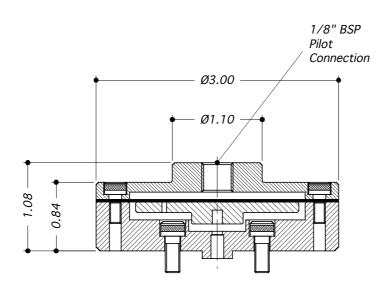
TECHNICAL SPECIFICATION		ORDERING Example
Actuator Type:	А3	А3
Pilot Port Size:	1/8"	
Thread Form: (Pilot supply)	BSP (Parallel)	
Maximum Pilot Pressure: *	150 psi	
Diaphragm Material:	Nitrile (with Nylon fabric reinforcement)	
Dry Weight (kg)	1.3	
Working Temperature Range:	-10°C to +100°C	





• ALL DIMENSIONS IN INCHES.

• STAINLESS STEEL (316 / 1.4404)

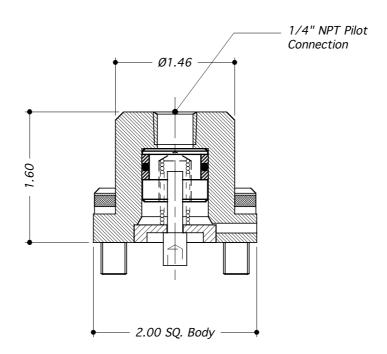


TECHNICAL SPECIFICATION		ORDERING Example
Actuator Type:	A4	A4
Pilot Port Size:	1/8"	
Thread Form: (Pilot supply)	BSP (Parallel)	
Maximum Pilot Pressure: *	150 psi	
Diaphragm Material:	Nitrile (with Nylon fabric reinforcement)	
Dry Weight (kg)	1.3	1
Working Temperature Range:	-10°C to +100°C	

PISTON HYDRAULIC ACTUATOR TYPE: HO



- HIGH PRESSURE OPERATION.
- STAINLESS STEEL (316 / 1.4404)
- ALL DIMENSIIONS IN INCHES.



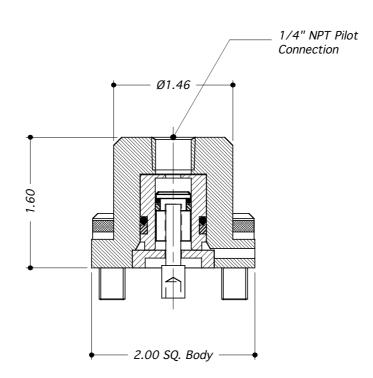
Technical Specification Note:-

TECHNICAL SPECIFICATION		ORDERING Example
Actuator Type:	но	H0
Pilot Port Size:	1/4"	
Thread Form: (Pilot supply)	NPT (Taper)	
Maximum Pilot Pressure: *	10,000 psi	
Seal Material:	Viton	
Dry Weight (kg)	0.5	
Working Temperature Range:	-10°C to +120°C	1

PISTON HYDRAULIC ACTUATOR TYPE: H1



- HIGH PRESSURE OPERATION
- STAINLESS STEEL (316 / 1.4404)
- ALL DIMENSIONS IN INCHES.



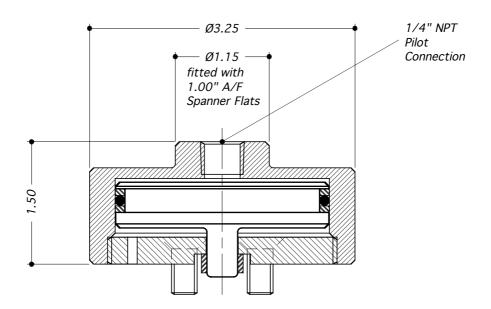
Technical Specification Note:-

TECHNICAL SPECIFICATION		ORDERING Example
Actuator Type:	н	Н1
Pilot Port Size:	1/4"	
Thread Form: (Pilot supply)	NPT (Taper)	
Maximum Pilot Pressure: *	10,000 psi	
Seal Material:	Viton	
Dry Weight (kg)	0.5	
Working Temperature Range:	-10°C to +120°C	

PISTON HYDRAULIC ACTUATOR TYPE: H3

- HIGH PRESSURE OPERATION.
- STAINLESS STEEL (316 / 1.4404)
- ALL DIMENSIONS IN INCHES.





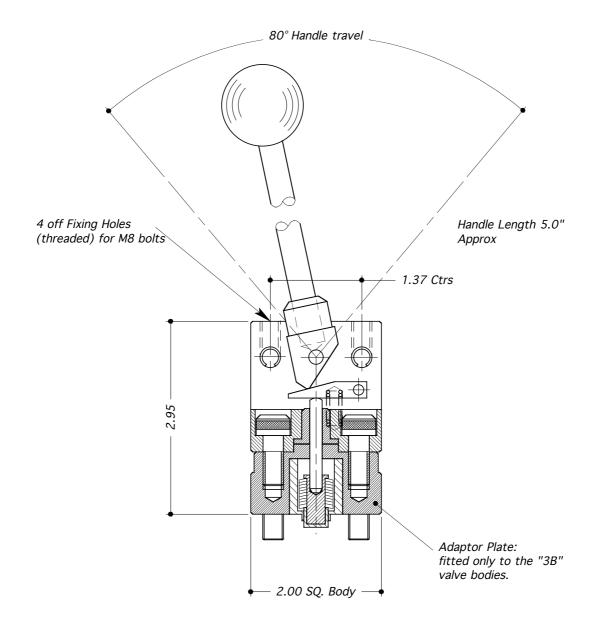
Technical Specification Note:-

TECHNICAL SPECIFICATION		ORDERING Example
Actuator Type:	Н3	Н3
Pilot Port Size:	1/4"	
Thread Form: (Pilot supply)	NPT (Taper)	
Maximum Pilot Pressure: *	500 psi	
Seal Material:	Viton	
Dry Weight (kg)	1.0	
Working Temperature Range:	-10°C to +120°C	

MANUAL LEVER ACTUATOR TYPES: L, DL

- STAINLESS STEEL (316 / 1.4404)
- ALL DIMENSIONS IN INCHES.





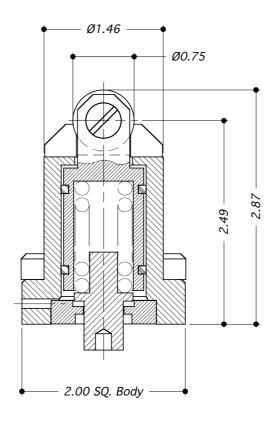
TECHNICAL SPECIFICATION		ORDERING Example	
Actuator Type:	L	DL	L
Type "L"	Lever remains at limit of travel after operating		
Type "DL"	Lever returns to centre position after operating		
Dry Weight (kg)	1.5		
Working Temperature Range:	-10°C to	o +120°C	1

C.2040.00.0001 09/07 Page 12:8

CAM ROLLER ACTUATOR TYPE: CO

- STAINLESS STEEL (316 / 1.4404)
- ALL DIMENSIONS IN INCHES.



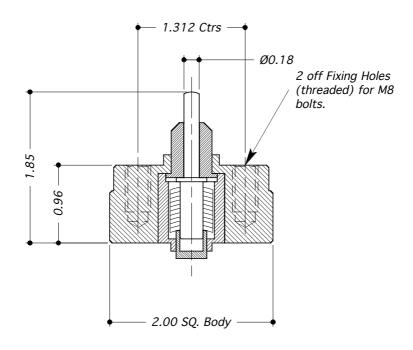


TECHNICAL SPECIFICATION		ORDERING Example
Actuator Type:	C0	C0
Dry Weight (kg)	0.6	
Working Temperature Range:	-10°C to +120°C	

CAM PIN ACTUATOR TYPE: C1

- STAINLESS STEEL (316 / 1.4404)
- ALL DIMENSIONS IN INCHES.





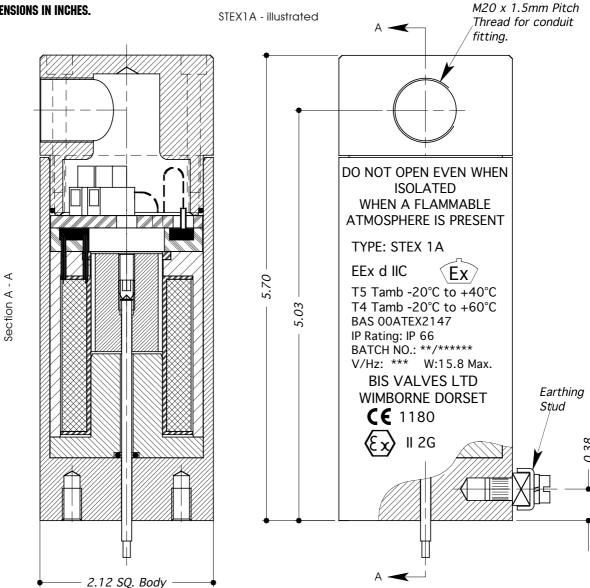
TECHNICAL SPECIFICATION		ORDERING Example
Actuator Type:	C1	C1
Dry Weight (kg)	0.5	
Working Temperature Range:	-10°C to +120°C	

C.2046.00.0001 09/07 Page 12:10

SOLENOID THRUSTER TYPE: STEX1



- ATEX DIRECTIVE 94/9/EC APPROVED FOR USE IN POTENTIALLY EXPLOSIVE ATMOSPHERES.
- STAINLESS STEEL HOUSING.
- TYPE: EEX'D' IIC.
- EXPLOSION PROOF.
- FLAMEPROOF ENCLOSURE.
- ALL DIMENSIONS IN INCHES.



TECHNICAL SPECIFICATION		ORDERING Example
Solenoid Type:	STEX 1	
Conduit Connection:	A - Radial Exit as shown	CTEV 1A
	B - Axial Exit	STEX 1A
Voltage Rating:	24 V (for other voltages contact our Technical Department)	
Power Rating:	15.8 Watts MAX	
IP Rating	IP 66	
Dry Weight: (kg)	2.8 kg	
Temperature Rating:	T5@-10°C to +40°C Ambients, T4@-10°C to +60°C Ambients	

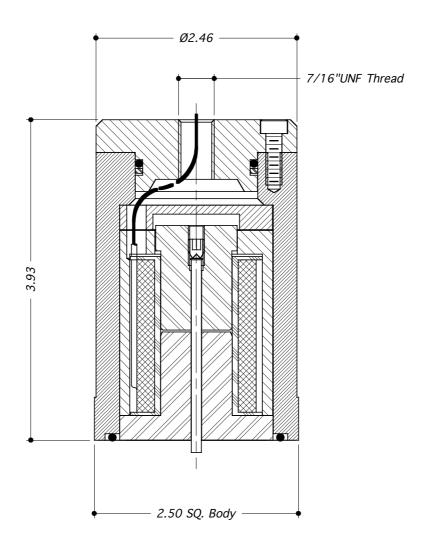
Power Consumption: Coils with power consumption reduced down to 8W can be produced as a "special" if required. It should be noted that solenoid performance will be impaired, hence the valve operating pressures may differ from a standard build design.

Page 12:11 C.0100.00.0062 09/07

SOLENOID THRUSTER (SUB-SEA) TYPE: SW



- STAINLESS STEEL (316 / 1.4404)
- SUB-SEA OPERATION (DEPTH OF 21,000 FT)
- A SUB-SEA CONNECTOR IS NOT SUPPLIED WITH THE SOLENOID THRUSTER.
- ALL DIMENSIONS IN INCHES.



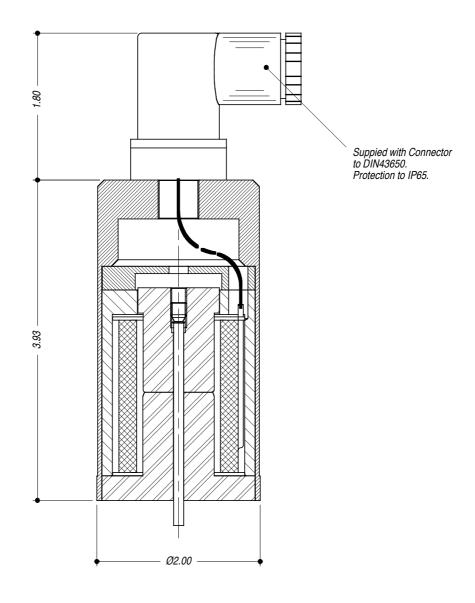
TECHNICAL SPECIFICATION		ORDERING Example
Solenoid Type:	sw	SW
Voltage Rating:	24 V D.C.	_
Power Rating:	15.5 Watts	
Dry Weight: (kg)	1.0	
Working Temperature Range:	-10°C to +60°C (Ambient)	

C.0100.00.0063 09/07 Page 12:12

SOLENOID THRUSTER TYPE: HC

- STAINLESS STEEL (316 / 1.4404)
- ALL DIMENSIONS IN INCHES.





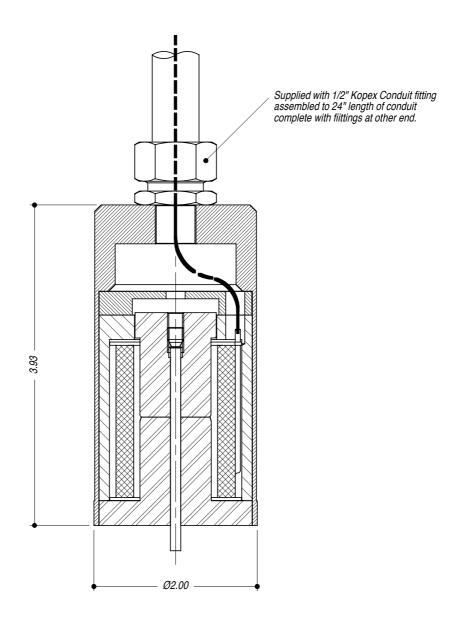
TECHNICAL SPECIFICATION		ORDERING Example
Solenoid Type:	нс	НС
Voltage Rating:	24 V D.C.	
Power Rating:	15.5 Watts	
Dry Weight: (kg)	1.0	
Working Temperature Range:	-10°C to +60°C (Ambient)	

C.0100.00.0060 09/07 Page 12:13

SOLENOID THRUSTER TYPE: KC

- STAINLESS STEEL (316 / 1.4404)
- ALL DIMENSIONS IN INCHES.





TECHNICAL SPECIFICATION		ORDERING Example
Solenoid Type:	КС	KC
Voltage Rating:	24 V D.C.	
Power Rating:	15.5 Watts	
Dry Weight: (kg)	1.0	
Working Temperature Range:	-10°C to +60°C (Ambient)	

C.0100.00.0061 09/07 Page 12:14



TERMS AND CONDITIONS Rev: 3



TERMS AND CONDITIONS Rev: 3

INDEX of CONTENTS

- 1. INTERPRETATION
- 2. BASIS OF THE CONTRACT
- 3. ORDERS AND SPECIFICATIONS
- 4. PRICE OF THE GOODS
- 5. TERMS OF PAYMENT
- 6. DELIVERY
- 7. TITLE AND RISK
- 8. QUALITY
- 9. LIMITATION OF LIABILITY
- 10. FORCE MAJURE
- 11. BUYER INSOLVENCY OR INCAPACITY
- 12. TEST OR INSPECTION OF THE GOODS
- 13. ASSIGNMENT AND SUBCONTRACTING
- 14. NOTICES
- 15. SEVERANCE
- 16. WAIVER
- 17. THIRD PARTY RIGHTS
- 18. VARIATION
- 19. GOVERNING LAW AND JURISDICTION



BiS Valves Ltd., Units 17-23 Kingfisher Park, West Moors, Wimborne, Dorset, BH21 6US, United Kingdom.

TERMS AND CONDITIONS Rev: 3

1. INTERPRETATION

- 1.1 Definitions. In these Conditions, the following definitions apply:
- 'Business Day' means a day (other than a Saturday, Sunday or public holiday) when banks in London are open for business.
- **'Buyer'** means the person or firm who accepts a quotation of the Seller for the sale of the goods or whose order for the goods is accepted by the Seller.
- 'Conditions' means the standard terms and conditions of sale set out in this document as amended from time to time and (unless the context otherwise requires) includes any special terms and conditions agreed in writing between the Buyer and the Seller.
- 'Contract' means the contract between the Seller and the Buyer for the sale and purchase of the Goods in accordance with these conditions.
- 'Force Majure' Event has the meaning given in clause 10.
- 'Goods' means the goods (including any installment of the goods or any parts for them) which the Seller is to supply in accordance with these Conditions.
- 'Order' means the Buyer's Order for the Goods.
- **'Seller'** means BiS Valves Limited (registered in England and Wales with Company Number 826821)
- **'Specification'** means any specification for the Goods, including any related plans and drawings that are agreed in writing by the Buyer and the Seller.
- 'Writing' includes facsimile transmission email and any comparable means of communication.
- 1.2 Construction. In these Conditions, the following rules apply:
 - 1.2.1 The headings in these Conditions are for convenience only and shall not affect their interpretation.
 - 1.2.2 A **person** includes a natural person, corporate or unincorporated body (whether or not having a separate legal personality).
 - 1.2.3 A reference to a party includes its personal representatives, successors or permitted assigns.
 - 1.2.4 A reference to a statute or statutory provision is a reference to such statute or provision as amended or re-enacted. A reference to a statute or statutory provision includes any subordinate legislation made under that statute or statutory provision, as amended or re-enacted.
 - 1.2.5 Any phrase introduced by the terms **including**, **include**, **in particular** or any similar expression shall be construed as illustrative and shall not limit the sense of the words preceding those terms.

2. BASIS OF THE CONTRACT

- 2.1 These Conditions apply to the Contract to the exclusion of any other terms that the Buyer seeks to impose or incorporate, or which are implied by trade, custom, practice or course of dealing.
- 2.2 The Order constitutes an offer by the Buyer to purchase the Goods in accordance with these Conditions. The Buyer is responsible for ensuring that the terms of the Order are complete and accurate and for giving the Seller any and all necessary information relating to the Goods within a reasonable time to enable the Seller to perform the Contract in accordance with its terms.
- 2.3 No variation to these Conditions shall be binding unless agreed in writing between the authorised representatives of the Buyer and the Seller.
- 2.4 The Contract constitutes the entire agreement between the parties. The Buyer acknowledges that it has not relied on any statement, promise or representation made or given by or on behalf of the Seller which is not set out in the Contract.



- 2.5 Any samples, drawings, descriptive matter, or advertising produced by the Seller and any descriptions or illustrations contained in the Seller's catalogues or brochures are produced for the sole purpose of giving an approximate idea of the Goods described in them. They shall not form part of the Contract or have any contractual force.
- 2.6 A quotation for the Goods given by the Seller shall not constitute an offer and shall only be valid for a period of 90 days from its date of issue.

3. ORDERS AND SPECIFICATIONS

- 3.1 No Order submitted by the Buyer shall be deemed to be accepted by the Seller unless and until confirmed in writing by the Seller's authorised representative.
- 3.2 The quantity, quality and description of and any Specification for the Goods shall be those set out in the Seller's quotation (if accepted by the Buyer) or the Buyer's order (if accepted by the Seller).
- 3.3 To the extent that the Goods are to be manufactured in accordance with a Specification supplied by the Buyer, the Buyer shall indemnify the Seller against all liabilities, costs, expenses, damages and losses (including any direct, indirect or consequential losses, loss of profit, loss of reputation and all interest, penalties and legal and other professional costs and expenses) suffered or incurred by the Seller in connection with any claim made against the Seller for actual or alleged infringement of any third party's intellectual property rights arising out of or in connection with the Seller's use of the Specification. This clause 3 shall survive termination of the Contract.
- 3.4 The Seller reserves the right to amend the Specification of the Goods if required by any applicable statutory or regulatory requirements.
- 3.5 No Order which has been accepted by the Seller may be cancelled by the Buyer except with the agreement in writing of the Seller and on terms that the Buyer shall indemnify the Seller in full against all loss (including loss of profit) costs (including the cost of all labour and materials used) damages charges and expenses incurred by the Seller as the result of cancellation.

4. PRICE OF THE GOODS

- 4.1 The price of the Goods shall be the price set out in the Seller's quotation, or, in the case of an Order placed without a prior quotation from the Seller the price shall be as per the Sellers most up to date price list.
- 4.2 Where the Goods are supplied for export from the United Kingdom the Seller's published export price list shall apply. All prices quoted are valid for 90 days only or until earlier acceptance by the Buyer after which time they may be altered by the Seller without giving notice to the Buyer. All orders are subject to a minimum order charge.
- 4.3 The Seller may, by giving notice to the Buyer at any time up to 30 Business Days before delivery, increase the price of the Goods to reflect any increase in the cost of the Goods that is due to:
 - 4.3.1 any factor beyond the Seller's control (including foreign exchange fluctuations, increases in taxes and duties, and increases in the cost of labour, materials and other manufacturing costs):
 - 4.3.2 any request by the Buyer to change the delivery date(s), quantities or types of Goods ordered, or the Specification; or
 - 4.3.3 any delay caused by any instructions of the Buyer or failure of the Buyer to give the Seller adequate or accurate information or instructions.
- 4.4 Except as otherwise agreed in writing between the Buyer and Seller the price of the Goods is on an ex-works basis and is exclusive of the costs and charges of packaging, carriage freight insurance and transport of the Goods which shall be invoiced to the Buyer. The Seller will use its reasonable endeavours to include the costs of [packaging, carriage, freight, [insurance] and transport] in any quotation provided to the Buyer.



- 4.5 The price of the Goods is exclusive of amounts in respect of value added tax (VAT). The Buyer shall, on receipt of a valid VAT invoice from the Seller, pay to the Seller such additional amounts in respect of VAT as are chargeable on the supply of the Goods.
- 4.6 The cost of pallets and return of containers will be charged to the Buyer in addition to the price of the Goods but full credit will be given to the Buyer provided they are returned undamaged to the Seller before the due payment date.

5. TERMS OF PAYMENT

- Subject to any special terms agreed in writing between the Buyer and the Seller the Seller shall be entitled to invoice the Buyer for the price of the goods on or at any time after delivery. If the Goods are to be collected by the Buyer or the Buyer wrongfully fails to take delivery of the goods the Seller shall be entitled to invoice the Buyer for the price at any time after the Seller has notified the Buyer that the Goods are ready for collection or the Seller has tendered delivery of the Goods.
- 5.2 The Buyer shall pay the invoice in the manner detailed on the invoice in full and cleared funds on or before the last working day of the month following the date of invoice. The Seller shall be entitled to recover the invoice amount notwithstanding that delivery may not have taken place and that the property and the Goods have not passed to the Buyer. Time of payment is of the essence.
- 5.3 If the Buyer fails to make any payment on the due date then without prejudice to any other right or remedy available to the Seller the Seller shall be entitled to:
 - 5.3.1 cancel the Contract or suspend any further deliveries to the Buyer;
 - 5.3.2 appropriate any payment made by the Buyer to such of the Goods (or the Goods supplied under any other contract between the Buyer and the Seller) as the Seller may see fit (notwithstanding any purported appropriation by the Buyer) and
 - 5.3.3 charge the Buyer interest (both before and after any judgment) on the amount unpaid at the rate of 4% per cent per annum above Bank of England base rate as varied from time to time. Such interest shall accrue on a daily basis from the due date until the date of actual payment of the overdue amount, whether before or after judgment. The Buyer shall pay the interest together with the overdue amount.
- 5.4 The Buyer shall pay all amounts due under the Contract in full without any deduction or withholding except as required by law and the Buyer shall not be entitled to assert any credit, set-off or counterclaim against the Seller in order to justify withholding payment of any such amount in whole or in part. The Seller may at any time, without limiting any other rights or remedies it may have, set off any amount owing to it by the Buyer against any amount payable by the Seller to the Buyer.
- 5.4 The Buyer shall also reimburse the Seller all costs and expenses (including legal costs) incurred in the collection of any overdue amount.
- 5.5 The Buyer shall pay all amounts due under the Contract in full without any deduction or withholding except as required by law and the Buyer shall not be entitled to assert any credit, set-off or counterclaim against the Seller in order to justify withholding payment of any such amount in whole or in part. The Seller may at any time, without limiting any other rights or remedies it may have, set off any amount owing to it by the Buyer against any amount payable by the Seller to the Buyer.

6. **DELIVERY**

6.1 The Buyer shall collect the Goods from the Seller's premises at Unit 19, Kingfisher Park, Collingwood Road, West Moors, Wimborne, Dorset BH21 6US or such other location as may be advised by the Seller prior to delivery (**Delivery Location**) within 5 Business Days of the Seller notifying the Buyer that the Goods are ready for collection or if some other place is agreed in writing by both the Seller and Buyer then the Seller shall deliver the Goods to that location.



- 6.2 If the Seller requires the Buyer to return any packaging materials to the Seller, that fact will be clearly stated on the delivery note. The Buyer shall make any such packaging materials available for collection at such times as the Seller shall reasonably request. [Returns of packaging materials shall be at the Seller's expense.]
- Any dates quoted for delivery are approximate only, and the time of delivery is not of the essence. The Seller shall not be liable for any delay in delivery of the Goods that is caused by a Force Majeure Event or the Buyer's failure to provide the Seller with adequate delivery instructions or any other instructions that are relevant to the supply of the Goods. The Goods may be delivered by the Seller in advance of the quoted delivery date.
- Where delivery of the Goods is to be made by the Seller in bulk the Seller reserves the right to deliver up to 5% more or less than the quantity ordered without any adjustment in the price and the quantity so delivered shall be deemed to be the quantity ordered.
- 6.5 The Seller may at its discretion deliver the Goods by instalments, which shall be invoiced and paid for separately. Each instalment shall constitute a separate Contract. Any delay in delivery or defect in an instalment shall not entitle the Buyer to cancel any other instalment.
- 6.6 If the Seller fails to deliver the Goods, its liability shall be limited to the costs and expenses incurred by the Buyer in obtaining replacement goods of similar description and quality in the cheapest market available, less the price of the Goods. The Seller shall have no liability for any failure to deliver the Goods to the extent that such failure is caused by a Force Majeure Event or the Buyer's failure to provide the Seller with adequate delivery instructions or any other instructions that are relevant to the supply of the Goods.
- 6.7 If the Buyer fails to take delivery or collect the Goods within five Business Days of the Seller notifying the Buyer that the Goods are ready, then, except where such failure or delay is caused by a Force Majeure Event or the Seller's failure to comply with its obligations under the Contract:
 - 6.7.1 delivery of the Goods shall be deemed to have been completed at 9.00 am on the fifth Business Day after the day on which the Seller notified the Buyer that the Goods were ready; and
 - 6.7.2 the Seller shall store the Goods until delivery takes place, and charge the Buyer for all related costs and expenses (including insurance).
- 6.8 If 10 Business Days after the day on which the Seller notified the Buyer that the Goods were ready for delivery the Buyer has not taken delivery of them, the Seller may resell or otherwise dispose of part or all of the Goods.

7. TITLE AND RISK

- 7.1 The risk in the Goods shall pass to the Buyer on completion of delivery.
- 7.2 Title to the Goods shall not pass to the Buyer until the Seller has received payment in full (in cash or cleared funds) for:
 - 7.2.1 the Goods; and
 - 7.2.2 any other goods or services that the Seller has supplied to the Buyer in respect of which payment has become due.
- 7.3 Until title to the Goods has passed to the Buyer, the Buyer shall:
 - 7.3.1 hold the Goods on a fiduciary basis as the Seller's bailee;
 - 7.3.2 store the Goods separately from all other goods held by the Buyer so that they remain readily identifiable as the Seller's property;



- 7.3.3 not remove, deface or obscure any identifying mark or packaging on or relating to the Goods;
- 7.3.4 maintain the Goods in satisfactory condition and keep them insured against all risks for their full price from the date of delivery;
- 7.3.5 notify the Seller immediately if it becomes subject to any of the events listed in clause 11.2; and
- 7.3.6 give the Seller such information relating to the Goods as the Seller may require from time to time.
- If, before title to the Goods passes to the Buyer, the Buyer becomes subject to any of the events listed in clause 11.2, or the Seller reasonably believes that any such event is about to happen and notifies the Buyer accordingly, then, provided that the Goods have not been resold, or irrevocably incorporated into another product, and without limiting any other right or remedy the Seller may have, the Seller may at any time require the Buyer to deliver up the Goods and, if the Buyer fails to do so promptly, enter any premises of the Buyer or of any third party where the Goods are stored in order to recover them.

8. QUALITY

- 8.1 The Seller warrants that for a period of 12 months from the date of first use or for a period of 24 months from date of delivery (whichever expires first) the Goods shall:
 - 8.1.1 conform in all material respects with their description;
 - 8.1.2 be free from material defects in design, material and workmanship; and
 - 8.1.3 be of satisfactory quality (within the meaning of the Sale of Goods Act 1979); and
 - 8.1.4 be fit for any purpose held out by the Seller.
- 8.2 Subject to clause 8.1, if the Buyer gives notice in writing to the Seller during the warranty period and within a reasonable period of discovery that some or all of the Goods do not comply with the warranty set out in clause 8.10 then the Seller shall be given a reasonable opportunity to examine such Goods and the Buyer (if asked to do so by the Seller) shall return such Goods to the Seller's place of business at the Buyer's cost, and the Seller shall, at its option, repair or replace any Goods found to be defective, or refund the price of any Goods found to be defective, in full.
- 8.3 The Seller shall not be liable for Goods' failure to comply with the warranty set out in clause 8.1 in any of the following events:
 - 8.3.1 the Buyer makes any further use of such Goods after giving notice in accordance with clause 8.2;
 - 8.3.2 the defect arises because the Buyer failed to follow the Seller's oral or written instructions as to the storage, commissioning, installation, use and maintenance of the Goods or (if there are none) good trade practice regarding the same;
 - 8.3.3 the defect arises as a result of the Seller following any drawing, design or Specification supplied by the Buyer;
 - 8.3.4 the Buyer alters or repairs such Goods without the written consent of the Seller;
 - 8.3.5 the defect arises as a result of fair wear and tear, wilful damage, negligence, or abnormal storage or working conditions;
 - 8.3.6 the Goods differ from their description as a result of changes made to ensure they comply with applicable statutory or regulatory requirements;
 - 8.3.7 the Goods are used in an application beyond the Seller's design specification
- 8.4 Except as provided in this clause 8, the Seller shall have no liability to the Buyer in respect of the Goods' failure to comply with the warranty set out in clause 8.1.



- 8.5 Except as set out in these Conditions, all warranties, conditions and other terms implied by statute or common law are, to the fullest extent permitted by law, excluded from the Contract.
- 8.6 These Conditions shall apply to any repaired or replacement Goods supplied by the Seller.

9. LIMITATION OF LIABILITY

- 9.1 Nothing in these Conditions shall limit or exclude the Seller's liability for:
 - 9.1.1 death or personal injury caused by its negligence, or the negligence of its employees, agents or subcontractors (as applicable);
 - 9.1.2 fraud or fraudulent misrepresentation;
 - 9.1.3 breach of the terms implied by section 12 of the Sale of Goods Act 1979;
 - 9.1.4 defective products under the Consumer Protection Act 1987 (where applicable); or
 - 9.1.5 any matter in respect of which it would be unlawful for the Seller to exclude or restrict liability.
- 9.2 Subject to clause 9.1 the Seller shall under no circumstances whatsoever be liable to the Buyer, whether in contract, tort (including negligence), breach of statutory duty, or otherwise, for any loss of profit, or any indirect or consequential loss arising under or in connection with the Contract.

10. FORCE MAJEURE

Neither party shall be liable for any failure or delay in performing its obligations under the Contract to the extent that such failure or delay is caused by a Force Majeure Event. A Force Majeure Event means any event beyond a party's reasonable control, which by its nature could not have been foreseen, or, if it could have been foreseen, was unavoidable, including strikes, lock-outs or other industrial disputes (whether involving its own workforce or a third party's), failure of energy sources or transport network, acts of God, war, terrorism, riot, civil commotion, interference by civil or military authorities, national or international calamity, armed conflict, malicious damage, breakdown of plant or machinery, nuclear, chemical or biological contamination, sonic boom, explosions, collapse of building structures, fires, floods, storms, earthquakes, loss at sea, epidemics or similar events, natural disasters or extreme adverse weather conditions, or default of Sellers or subcontractors.

11. BUYER INSOLVENCY OR INCAPACITY

- If the Buyer becomes subject to any of the events listed in clause11.2(a)-(l), or the Seller reasonably believes that the Buyer is about to become subject to any of them and notifies the Buyer accordingly, then, without limiting any other right or remedy available to the Seller, the Seller may cancel or suspend all further deliveries under the Contract or under any other contract between the Buyer and the Seller without incurring any liability to the Buyer, and all outstanding sums in respect of Goods delivered to the Buyer shall become immediately due.
- 11.2 For the purposes of clause 11.1 the relevant events are:
 - (a) the Buyer suspends, or threatens to suspend, payment of its debts, or is unable to pay its debts as they fall due or admits inability to pay its debts, or (being a company) is deemed unable to pay its debts within the meaning of section 123 of the Insolvency Act 1986, or (being an individual) is deemed either unable to pay its debts or as having no reasonable prospect of so doing, in either case, within the meaning of section 268 of the Insolvency Act 1986, or (being a partnership) has any partner to whom any of the foregoing apply;
 - (b) the Buyer commences negotiations with all or any class of its creditors with a view to rescheduling any of its debts, or makes a proposal for or enters into any compromise or arrangement with its creditors;



- (c) (being a company) a petition is filed, a notice is given, a resolution is passed, or an order is made, for or in connection with the winding up of the Buyer, other than for the sole purpose of a scheme for a solvent amalgamation of the Buyer with one or more other companies or the solvent reconstruction of the Buyer;
- (d) (being an individual) the Buyer is the subject of a bankruptcy petition or order;
- (e) a creditor or encumbrance of the Buyer attaches or takes possession of, or a distress, execution, sequestration or other such process is levied or enforced on or sued against, the whole or any part of its assets and such attachment or process is not discharged within 14 days;
- (f) (being a company) an application is made to court, or an order is made, for the appointment of an administrator or if a notice of intention to appoint an administrator is given or if an administrator is appointed over the Buyer;
- (g) (being a company) a floating charge holder over the Buyer's assets has become entitled to appoint or has appointed an administrative receiver;
- (h) a person becomes entitled to appoint a receiver over the Buyer's assets or a receiver is appointed over the Buyer's assets;
- (i) the Buyer suspends, threatens to suspends, ceases or threatens to cease to carry on all or substantially the whole of its business;
- (j) the Buyer's financial position deteriorates to such an extent that in the Seller's opinion the Buyer's capability to adequately fulfil its obligations under the Contract has been placed in jeopardy; and
- (k) (being an individual) the Buyer dies or, by reason of illness or incapacity (whether mental or physical), is incapable of managing his or her own affairs or becomes a patient under any mental health legislation.
- (l) any event occurs, or proceeding is taken, with respect to the Buyer in any jurisdiction to which it is subject that has an effect equivalent or similar to any of the events mentioned in clause 11.2(a) to clause 11.2(k) (inclusive);
- 11.3 Termination of the Contract, however arising, shall not affect any of the parties' rights and remedies that have accrued as at termination. Clauses which expressly or by implication survive termination of the Contract shall continue in full force and effect.

12. TEST OR INSPECTION OF THE GOODS

- Where the Contract provides for test and inspection before dispatch and delivery by or on behalf of the Buyer at the Seller's premises the following conditions shall apply:
- 12.2 In the event of inspection by the Buyer and/or their servant or agent any complaint in relation to the Goods must be notified to the Seller in writing within seven days of that inspection and in the absence of such notice the Buyer shall be conclusively deemed to have accepted the Goods as being in conformity with the Contract and shall not thereafter be entitled to reject the Goods.
- Examination of Goods during construction by an external authority where required shall be payable by and at the cost of the Buyer in addition to the ordinary price of the Goods.
- 12.4 The Seller reserves the right to charge the Buyer the cost of all test pieces which comply with specification.

13. ASSIGNMENT AND SUBCONTRACTING

- 13.1 The Seller may at any time assign, transfer, charge, subcontract or deal in any other manner with all or any of its rights or obligations under the Contract.
- 13.2 The Buyer may not assign, transfer, charge, subcontract or deal in any other manner with all or any of its rights or obligations under the Contract without the prior written consent of the Seller.



14. NOTICES

- Any notice or other communication given to a party under or in connection with the Contract shall be in writing, addressed to that party at its registered office (if it is a company) or its principal place of business (in any other case) or such other address as that party may have specified to the other party in writing in accordance with this clause, and shall be delivered personally, sent by pre-paid first class post, recorded delivery, commercial courier, fax or e-mail.
- A notice or other communication shall be deemed to have been received: if delivered personally, when left at the address referred to in clause 14.1; if sent by pre-paid first class post or recorded delivery, at 9.00 am on the second Business Day after posting; if delivered by commercial courier, on the date and at the time that the courier's delivery receipt is signed; or, if sent by fax or e-mail, one Business Day after transmission.
- 14.3 The provisions of this clause shall not apply to the service of any proceedings or other documents in any legal action.

15. SEVERANCE

- 15.1 If any court or competent authority finds that any provision of the Contract (or part of any provision) is invalid, illegal or unenforceable, that provision or part-provision shall, to the extent required, be deemed to be deleted, and the validity and enforceability of the other provisions of the Contract shall not be affected.
- 15.2 If any invalid, unenforceable or illegal provision of the Contract would be valid, enforceable and legal if some part of it were deleted, the provision shall apply with the minimum modification necessary to make it legal, valid and enforceable.

16. WAIVER

A waiver of any right or remedy under the Contract is only effective if given in writing and shall not be deemed a waiver of any subsequent breach or default. No failure or delay by a party to exercise any right or remedy provided under the Contract or by law shall constitute a waiver of that or any other right or remedy, nor shall it preclude or restrict the further exercise of that or any other right or remedy. No single or partial exercise of such right or remedy shall preclude or restrict the further exercise of that or any other right or remedy.

17. THIRD PARTY RIGHTS

A person who is not a party to the Contract shall not have any rights under or in connection with it.

18. VARIATION

Except as set out in these Conditions, any variation to the Contract, including the introduction of any additional terms and conditions, shall only be binding when agreed in writing and signed by the Buyer and the Seller.

19. GOVERNING LAW AND JURISDICTION

The Contract, and any dispute or claim arising out of or in connection with it or its subject matter or formation (including non-contractual disputes or claims), shall be governed by, and construed in accordance with, English law, and the parties irrevocably submit to the exclusive jurisdiction of the courts of England and Wales.